UNIVERSITY^{OF} BIRMINGHAM

University of Birmingham Research at Birmingham

Coherent J/ ψ photoproduction in ultra-peripheral Pb–Pb collisions at $\sqrt{s_{NN}} = 2.76 \text{ TeV}$

ALICE Collaboration; Villalobos Baillie, Orlando; Jones, Peter; Barnby, Lee Stuart; Evans, David; Lietava, Roman; Jusko, Anton; Palaha, Arvinder; Petrov, Plamen; Scott, Patrick; Lee, Graham; Krivda, Marian; Hanratty, Luke; Matthews, Zoe; Kour, Ravjeet; Navin, Sparsh

10.1016/j.physletb.2012.11.059

License:

None: All rights reserved

Document Version

Publisher's PDF, also known as Version of record

Citation for published version (Harvard):

ALICE Collaboration, Villalobos Baillie, O, Jones, P, Barnby, LS, Evans, D, Lietava, R, Jusko, A, Palaha, A, Petrov, P, Scott, P, Lee, G, Krivda, M, Hanratty, L, Matthews, Z, Kour, R & Navin, S 2013, 'Coherent J/ψ photoproduction in ultra-peripheral Pb–Pb collisions at √ s = 2.76 TeV', *Physics Letters B*, vol. 718, pp. 1273-1283. https://doi.org/10.1016/j.physletb.2012.11.059

Link to publication on Research at Birmingham portal

General rights

Unless a licence is specified above, all rights (including copyright and moral rights) in this document are retained by the authors and/or the copyright holders. The express permission of the copyright holder must be obtained for any use of this material other than for purposes permitted by law.

•Users may freely distribute the URL that is used to identify this publication.

•Users may download and/or print one copy of the publication from the University of Birmingham research portal for the purpose of private study or non-commercial research.

•User may use extracts from the document in line with the concept of 'fair dealing' under the Copyright, Designs and Patents Act 1988 (?)
•Users may not further distribute the material nor use it for the purposes of commercial gain.

Where a licence is displayed above, please note the terms and conditions of the licence govern your use of this document.

When citing, please reference the published version.

Take down policy

While the University of Birmingham exercises care and attention in making items available there are rare occasions when an item has been uploaded in error or has been deemed to be commercially or otherwise sensitive.

If you believe that this is the case for this document, please contact UBIRA@lists.bham.ac.uk providing details and we will remove access to the work immediately and investigate.

Download date: 25. Apr. 2024

ELSEVIER

Contents lists available at SciVerse ScienceDirect

Physics Letters B

www.elsevier.com/locate/physletb



Coherent J/ ψ photoproduction in ultra-peripheral Pb–Pb collisions at $\sqrt{s_{\rm NN}} = 2.76$ TeV $^{\Leftrightarrow}$

ALICE Collaboration

ARTICLE INFO

Article history:
Received 17 September 2012
Received in revised form 16 November 2012
Accepted 26 November 2012
Available online 5 December 2012
Editor: V. Metag

ABSTRACT

The ALICE Collaboration has made the first measurement at the LHC of J/ψ photoproduction in ultraperipheral Pb–Pb collisions at $\sqrt{s_{NN}}=2.76$ TeV. The J/ψ is identified via its dimuon decay in the forward rapidity region with the muon spectrometer for events where the hadronic activity is required to be minimal. The analysis is based on an event sample corresponding to an integrated luminosity of about $55~\mu b^{-1}$. The cross section for coherent J/ψ production in the rapidity interval -3.6 < y < -2.6 is measured to be $d\sigma_{J/\psi}^{coh}/dy = 1.00 \pm 0.18 (stat)_{-0.26}^{+0.24} (syst)$ mb. The result is compared to theoretical models for coherent J/ψ production and found to be in good agreement with those models which include nuclear gluon shadowing.

© 2012 CERN. Published by Elsevier B.V. All rights reserved.

Two-photon and photonuclear interactions at unprecedentedly high energies can be studied in ultra-peripheral heavy-ion collisions (UPC) at the LHC. In such collisions the nuclei are separated by impact parameters larger than the sum of their radii and therefore hadronic interactions are strongly suppressed. The cross sections for photon induced reactions remain large because the strong electromagnetic field of the nucleus enhances the intensity of the virtual photon flux, which grows as Z^2 , where Z is the charge of the nucleus. The virtuality of the photons is restricted by the nuclear form factor to be of the order $1/R \approx 30 \text{ MeV/}c$ (R is the radius of the nucleus). The physics of ultra-peripheral collisions is reviewed in [1,2].

Exclusive photoproduction of vector mesons, where a vector meson but no other particles are produced in the event, is of particular interest. Exclusive production of J/ψ in photon–proton interactions, $\gamma + p \rightarrow J/\psi + p$, has been successfully modelled in perturbative QCD in terms of the exchange of two gluons with no net-colour transfer [3]. Experimental data on this process from HERA have been used to constrain the proton gluon-distribution at low Bjorken-x [4]. Exclusive vector meson production in heavy-ion interactions is expected to probe the nuclear gluon-distribution [5], for which there is considerable uncertainty in the low-x region [6]. A J/ψ produced at rapidity y is sensitive to the gluon distribution at $x = (M_{J/\psi}/\sqrt{s_{NN}}) \exp(\pm y)$ at hard scales $Q^2 \approx M_{J/\psi}^2/4$ [7]. The two-fold ambiguity in x is due to the fact that either nucleus can serve as photon emitter or photon target. At the forward rapidities studied here (-3.6 < y < -2.6), the relevant values of x are $\approx 10^{-2}$ and $\approx 10^{-5}$, respectively.

Exclusive ρ^0 [8] and J/ ψ [9] production have been studied in Au–Au collisions at RHIC. The ρ^0 is too light to provide a hard scale, and the J/ ψ analysis suffered from very low statistics, so no conclusions concerning nuclear shadowing were made from these studies. Exclusive J/ ψ production has also been studied by the CDF Collaboration in proton–antiproton collisions at the Tevatron [10]. The availability of such measurements has led to an increase in interest in ultra-peripheral collisions, stimulating several new model calculations.

In this Letter, the first LHC results on exclusive photoproduction of J/ ψ vector mesons are presented. J/ ψ mesons produced in Pb-Pb collisions at $\sqrt{s_{NN}} = 2.76$ TeV have been measured at forward rapidities through their dimuon decay. Exclusive photoproduction can be either coherent, where the photon couples coherently to all nucleons, or incoherent, where the photon couples to a single nucleon. Coherent production is characterized by low vector meson transverse momentum ($\langle p_{\rm T} \rangle \simeq 60~{\rm MeV}/c$) and the target nucleus normally does not break up. Incoherent production, corresponding to quasi-elastic scattering off a single nucleon, is characterized by a somewhat higher transverse momentum ($\langle p_T \rangle \simeq 500 \text{ MeV}/c$) and the target nucleus normally breaks up, but except for single nucleons or nuclear fragments in the very forward region no other particles are produced. This analysis is focussed on coherently produced I/ψ mesons. The experimental definition of coherent production, which must also take into consideration the finite detector resolution, is here $p_T < 0.3$ GeV/c. The measured cross section is compared to model predictions [5,11-14].

The ALICE detector consists of a central barrel placed inside a large solenoid magnet (B=0.5 T), covering the pseudorapidity region $|\eta| < 0.9$ [15], and a muon spectrometer covering the range $-4.0 < \eta < -2.5$. The spectrometer consists of a ten interaction length (λ_I) thick absorber filtering the muons, in front of

[©] CERN for the benefit of the ALICE Collaboration.

five tracking stations containing two planes of cathode pad multiwire proportional chambers (MWPC) each, with the third station placed inside a dipole magnet with a $\int Bdl = 3$ Tm integrated field. The forward muon spectrometer includes a triggering system, used to select muon candidates with a transverse momentum larger than a given programmable threshold. It has four planes of resistive plate chambers (RPC) downstream of a 1.2 m thick iron wall $(7.2 \lambda_I)$, which absorbs secondary punch-through hadrons from the front absorber and low momentum muons from π and K weak decays. This analysis uses the VZERO counters for triggering and event selection. These consist of two arrays of 32 scintillator tiles each, covering the range $2.8 < \eta < 5.1$ (VZERO-A, on the opposite side of the muon arm) and $-3.7 < \eta < -1.7$ (VZERO-C) and positioned at z = 329 cm and z = -87 cm from the interaction point, respectively. Finally, two sets of hadronic Zero-Degree Calorimeters (ZDCs) are located at 116 m on either side of the Interaction Point. These detect neutrons emitted in the very forward region, for example neutrons emitted following electromagnetic dissociation [16].

The analysis presented in this publication is based on a sample of events collected during the 2011 Pb–Pb run, selected with a special trigger (FUPC) set up to select UPC events in which a dimuon pair is produced within the acceptance of the detector. The integrated luminosity corresponds to about 55 μ b⁻¹.

The purpose of the FUPC trigger is to select events containing two muons from two-photon production $(\gamma\gamma \to \mu^+\mu^-)$ or from J/ψ decay, and it requires the following event characteristics:

- (i) a single muon trigger above a 1 GeV/c p_T -threshold;
- (ii) at least one hit in the VZERO-C detector since the muon spectrometer covers most of its pseudorapidity acceptance. In addition, VZERO-C vetoes the remaining upstream beam-gas events which could produce a trigger in the muon arm;
- (iii) no hits in the VZERO-A detector to reject hadronic collisions.

A total of 3.16×10^6 events were selected by the FUPC trigger. The offline event selection used in a previous J/ ψ analysis [17] was modified to account for the typical experimental signatures of ultra-peripheral processes, *i.e.* only two tracks in the spectrometer and very low J/ ψ transverse momentum. The following selection criteria were applied (number of remaining events after the selection):

- (i) two reconstructed tracks in the muon arm (432,422 events);
- (ii) owing to the multiple scattering in the front absorber, the DCA (distance between the vertex and the track extrapolated to the vertex transverse plane) distribution of the tracks coming from the interaction vertex can be described by a Gaussian function, whose width depends on the absorber material and is proportional to 1/p, where p is the muon momentum. The beam induced background does not follow this trend, and was rejected by applying a cut on the product p × DCA, at 6 times the standard deviation of the dispersion due to multiple scattering and detector resolution. The additional dispersion due to the uncertainty on the vertex position (not measurable in UPC events) is negligible in comparison and does not affect the value of the cut (26,958 events);
- (iii) at least one of the muon track candidates were required to match a trigger track above the 1 GeV/c p_T -threshold in the spectrometer trigger chambers (10,172 events);
- (iv) both tracks pseudorapidities within the range $-3.7 < \eta_{1,2} < -2.5$, to match the VZERO-C acceptance (5100 events);
- (v) the tracks exit from the absorber in the range 17.5 cm < $R_{\rm abs}$ < 89.5 cm, delimiting the two homogeneous parts of the

Table 1 Summary of the contributions to the systematic uncertainty for the integrated J/ψ cross section measurement. The error for the coherent signal extraction includes the systematic error in the fit of the invariant mass spectrum and the systematic errors on f_D and f_I , as described in the text.

Source	Value
Theoretical uncertainty in $\sigma_{\gamma\gamma}$	20%
Coherent signal extraction	$^{+9}_{-14}\%$
Reconstruction efficiency	6%
RPC trigger efficiency	5%
J/ψ acceptance calculation	3%
Two-photon e^+e^- background	2%
Branching ratio	1%
Total	+24 _% -26 [%]

absorber covering the angular acceptance of the spectrometer ($R_{\rm abs}$ is the radial coordinate of the track at the end of the front absorber) (5095 events);

- (vi) dimuon rapidity to be in the range -3.6 < y < -2.6, which ensured that the edges of the spectrometer acceptance were avoided (4919 events);
- (vii) two tracks with opposite charges (3209 events);
- (viii) only events with a neutron ZDC signal below 6 TeV on each side were kept. In the present data sample, this cut does not remove any events with a J/ψ produced with a transverse momentum below 0.3 GeV/c, but reduces hadronic contamination at higher p_T (817 events);
- (ix) dimuons to have $p_T < 0.3$ GeV/c and invariant mass $2.8 < M_{\rm inv} < 3.4$ GeV/ c^2 (122 events);
- (x) VZERO offline timing compatible with crossing beams (117 events).

The acceptance and efficiency of J/ ψ -reconstruction were calculated using a large sample of coherent and incoherent J/ ψ events generated by STARLIGHT [18] and folded with the detector Monte Carlo simulation. STARLIGHT simulates photonuclear and two-photon interactions at hadron colliders. The simulations for exclusive vector meson production and two-photon interactions are based on the models in [11] and [19], respectively.

The residual misalignment and the time-dependent conditions of the tracking and trigger chamber components were taken into account in these simulations. The trigger chamber efficiencies were computed from the data and used in the global efficiency calculation. A separate simulation was performed for each run, in order to take into account the slight variations in run conditions during the data taking. The product of the acceptance and efficiency corrections $(Acc \times \varepsilon)_{I/\psi}$ was calculated as the ratio of the number of the simulated events that satisfy the event selection in Table 1 to the number of generated events within -3.6 < y < -2.6. The final values for the combined acceptance and efficiency were found to be 16.6% and 14.3% for coherent and incoherent J/ψ , respectively. The relative systematic error coming from the uncertainties on the trigger chamber efficiencies used in these simulations amounts to 4%. In addition, the muon reconstruction efficiency has been evaluated both in data and simulations, in a way similar to that described in [17], and a 6% relative systematic uncertainty on the $(Acc \times \varepsilon)_{I/\psi}$ corrections was assigned to account for the observed differences.

In order to evaluate the systematic error on the acceptance coming from the generator choice, the acceptance was computed from a parameterization of the results on coherent J/ψ production in [5]. It was also calculated by modifying the rapidity distribution in STARLIGHT and letting it vary between a flat distribution and a distribution consistent with the model with the steepest slope

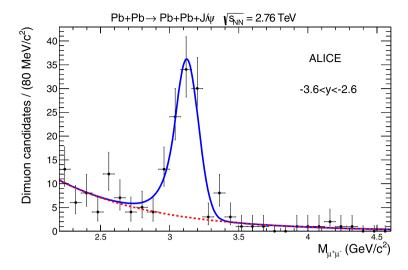


Fig. 1. Invariant mass distribution for events with exactly two oppositely charged muons satisfying the event selection described in the text.

(AB-MSTW08, see below for definition) over the range -3.6 < y < -2.6. The differences in acceptance between the methods were below 3%, which was taken into account in the systematic error calculation. It is assumed in these calculations that the J/ψ is transversely polarized. Transverse polarization is expected for a quasi-real photon from s-channel helicity conservation. This has been confirmed experimentally for exclusive J/ψ production in $\gamma + p \rightarrow J/\psi + p$ interactions [20,21] and for exclusive ρ^0 photoproduction in heavy-ion collisions [8]. Owing to the low p_T of the J/ψ , the calculations are insensitive to the choice of reference frame (here the helicity frame was used), and the polarization axis effectively coincides with the beam axis.

Activity in the central barrel was checked for events with invariant mass in the range $2.8 < M_{\rm inv} < 3.4~{\rm GeV/c^2}$. No events with more than one tracklet in the Si-Pixel (SPD) detector were found. The events with one tracklet (6 out of 117) were not removed, as this level of activity is consistent with the background from random combinations of noise hits.

The invariant mass distribution for opposite sign (OS) muon pairs with $2.2 < M_{\rm inv} < 4.6~{\rm GeV}/c^2$ is shown in Fig. 1. A J/ ψ peak is clearly visible in the spectrum, on top of a continuum coming from $\gamma\gamma \to \mu^+\mu^-$. Only two like-sign dimuon pairs are in the invariant mass range $2.2 < M_{\rm inv} < 4.6~{\rm GeV}/c^2$, at $2.3~{\rm GeV}/c^2$ and $2.8~{\rm GeV}/c^2$. The combinatorial background is therefore estimated to be $\leqslant 2\%$ at 90% confidence level in the invariant mass range $2.8 < M_{\rm inv} < 3.4~{\rm GeV}/c^2$.

The J/ ψ yield was obtained by fitting the dimuon invariant mass spectrum in the range $2.2 < M_{inv} < 4.6 \text{ GeV}/c^2$ with an exponential function to describe the underlying continuum, and a Crystal Ball function [22] to extract the J/ ψ signal. The Crystal Ball tail parameters (α_{CB} and n) were fixed to values obtained from simulations. The central mass value from the fit is 3.123 ± 0.011 GeV/ c^2 , which is within 2.4σ (0.8%) of the known value of the I/ψ mass and compatible with the absolute calibration accuracy of the muon spectrometer. The width, $84 \pm 14 \text{ MeV}/c^2$, is in agreement with the Monte Carlo simulations. The extracted number of J/ ψ s is $N_{\text{yield}} = 96 \pm 12 \text{(stat)} \pm 6 \text{(syst)}$. The systematic error on the yield (6%) was obtained by varying the Crystal Ball tail parameters. The exponential slope parameter of the continuum is -1.4 ± 0.2 GeV/ c^2 in good agreement with the corresponding Monte Carlo expectation ($-1.39 \pm 0.01 \text{ GeV}/c^2$). This, together with the fact that the p_T distribution is consistent with the expectations from STARLIGHT, is an additional indication that there is no unexpected background in the invariant mass range considered.

The fraction f_D of the J/ ψ mesons coming from the decay of $\psi' \to J/\psi + {\rm anything}$ was estimated by simulating a sample of coherently produced ψ' s with STARLIGHT, using PYTHIA [23] to simulate their decay into J/ ψ . The detector response was simulated as described above. The contribution from incoherently produced ψ' is expected to give a negligible contribution for $p_T < 0.3~{\rm GeV}/c$ and was not considered. Unlike the directly produced J/ψ discussed above, the polarization of J/ ψ s coming from ψ' decays cannot easily be predicted, since the polarization of the original ψ' can be shared between the J/ ψ and the other daughters in different ways. The ψ' decay was therefore simulated by assuming the following J/ ψ polarizations: (i) no polarization (NP), (ii) full transverse (T), and (iii) full longitudinal (L). The J/ ψ fraction coming from ψ' decay for a given polarization P, f_D^P can be written

$$f_D^P = \frac{\sigma_{\psi'} \cdot BR(\psi' \to J/\psi + \text{anything}) \cdot (\text{Acc} \times \varepsilon)_{\psi' \to J/\psi}^P}{\sigma_{J/\psi} \cdot (\text{Acc} \times \varepsilon)_{J/\psi}}, \quad (1)$$

where the $(\mathrm{Acc} \times \varepsilon)_{\mathrm{J/\psi}}$ and $(\mathrm{Acc} \times \varepsilon)_{\psi' \to \mathrm{J/\psi}}^{P}$ were computed for $p_{\mathrm{T}} < 0.3~\mathrm{GeV/c}$.

According to STARLIGHT, the ratio between the ψ' and J/ψ coherent photoproduction cross sections is 0.19 giving $f_D^{NP}=11.9\%$, $f_D^T=9.3\%$, $f_D^L=16.8\%$. The cross sections ratio is significantly lower in the pQCD inspired model [5], 0.087. This changes the above fraction, giving $f_D^{NP}=5.5\%$, $f_D^T=4.3\%$, $f_D^L=7.9\%$. The estimates for f_D thus range from 4.3% to 16.8%. The best estimate was taken as the middle of this range with the extremes providing the lower and upper limits, giving $f_D=(11\pm6)\%$.

The dimuon p_T distribution integrated over $2.8 < M_{\rm inv} < 3.4~{\rm GeV}/c^2$ is presented in Fig. 2. The clear peak at low p_T is mainly due to coherent interactions, while the tail extending out to $0.8~{\rm GeV}/c$ comes from incoherent production. In addition, the high- p_T region may still contain a few hadronic events, which makes it difficult to extract the incoherent photoproduction cross section from these data. To estimate the fraction (f_I) of incoherent over coherent events in the region $p_T < 0.3~{\rm GeV}/c$, the ratio $\sigma_{\rm inc}/\sigma_{\rm coh}$, weighted by the detector acceptance and efficiency for the two processes, was calculated, giving $f_I = 0.12$ when $\sigma_{\rm inc}/\sigma_{\rm coh}$ was taken from STARLIGHT, and $f_I = 0.08$ when the model in [5] was used. Four different functions were used to describe the p_T spectrum: coherent and incoherent photoproduction of J/ψ , J/ψ from ψ' decay, and two-photon production of continuum pairs. The shapes for the fitting functions (Monte Carlo templates)

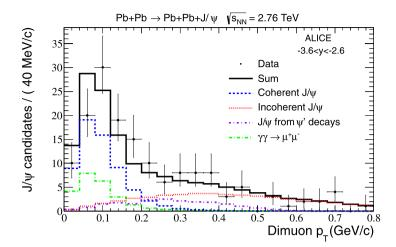


Fig. 2. Dimuon p_T distribution for events satisfying the event selection described in the text. The data points are fitted summing four different Monte Carlo templates: coherent J/ψ production (dashed – blue), incoherent J/ψ production (dotted – red), J/ψ s from ψ' decay (dash-dotted – violet), and $\gamma\gamma \to \mu^+\mu^-$ (dash-dotted – green). The solid histogram (black) is the sum. (For interpretation of the references to colour in this figure legend, the reader is referred to the web version of this Letter.)

were provided by STARLIGHT events folded with the detector simulation. The relative normalization was left free for coherent and incoherent photoproduction. The contribution from the ψ' was constrained from estimate above $(f_D=(11\pm6)\%)$, and the two-photon contribution was determined from the fit of the continuum in Fig. 1. In the fit, the incoherent process is constrained mainly in the region $0.5 < p_T < 0.8 \text{ GeV}/c$, where the other three processes are negligible. As this p_T region (not used in the J/ψ signal extraction) is likely to suffer from some hadronic background, the fit can only provide an upper limit on f_I . The result is $f_I = 0.26 \pm 0.05$, about a factor 2 larger than the estimate from the theoretical models quoted above. We conclude by taking the middle value of the two calculations and the fit as the best estimate of f_I , and the other two results as lower and upper limits, respectively, giving $f_I = 0.12^{+0.14}_{-0.04}$.

The fact that the Monte Carlo templates describe the p_T distribution well in the range $0.0 < p_T < 0.8 \text{ GeV/}c$ confirms that there is no strong contamination from hadronic production in the event sample. An upper limit on the contribution from hadronic interactions can be obtained by considering events with $p_T > 1.0 \text{ GeV}/c$, where the contribution from incoherent photoproduction is very small. For hadronic I/ψ production it is known from the parameterization in Ref. [24] that (including the acceptance and efficiency corrections) 82% of the yield is above $p_T > 1.0 \text{ GeV}/c$, while only 2% is below $p_T < 0.3 \text{ GeV}/c$. If one conservatively assumes that the 32 events in the data sample with $p_T > 1.0 \text{ GeV/}c$ are all from hadronic production, the expected yield from hadronic interactions below $p_T < 0.3 \text{ GeV/}c$ can be estimated to be (0.02/0.83). 32 = 0.8 events. This is thus less than a 1% contamination. A similar estimate can be obtained by scaling the measured cross section for J/ ψ production in Pb-Pb collisions [17] with the number of binary collisions assuming that all events with 80-100% centrality survive the event selection (a very conservative assumption). The conclusion is thus that the contamination from hadronic interactions is negligible and no correction need be applied for it.

Finally, the total number of coherent $J/\psi s$ is calculated from the yield extracted from the fit to the invariant mass distribution by

$$N_{\mathrm{J/\psi}}^{\mathrm{coh}} = \frac{N_{\mathrm{yield}}}{1 + f_I + f_D},\tag{2}$$

resulting in $N_{\mathrm{J/\psi}}^{\mathrm{coh}} = 78 \pm 10(\mathrm{stat})_{-11}^{+7}(\mathrm{syst})$.

The coherent I/ψ differential cross section is given by:

$$\frac{\mathrm{d}\sigma_{\mathrm{J/\psi}}^{\mathrm{coh}}}{\mathrm{d}y} = \frac{N_{\mathrm{J/\psi}}^{\mathrm{coh}}}{(\mathrm{Acc} \times \varepsilon)_{\mathrm{J/\psi}} \cdot \epsilon_{\mathrm{trig}} \cdot BR(\mathrm{J/\psi} \to \mu^{+}\mu^{-}) \cdot \mathcal{L}_{\mathrm{int}} \cdot \Delta y},\tag{3}$$

where $N_{{\rm J/}\psi}^{\rm coh}$ is the number of ${\rm J/}\psi$ candidates from Eq. (2), $(Acc \times \varepsilon)_{I/\psi}$ corresponds to the acceptance and efficiency of the muon spectrometer, as discussed above, and ϵ_{trig} is the VZERO trigger efficiency. $BR(J/\psi \rightarrow \mu^+\mu^-) = 5.93\%$ is the branching ratio for J/ψ decay into muons [25], $\Delta y = 1$ the rapidity interval bin size, and \mathcal{L}_{int} the total integrated luminosity. During the 2011 Pb-Pb run the VZERO detector was optimized for the selection of hadronic Pb-Pb collisions, with a threshold corresponding to an energy deposit above that from a single minimum ionizing particle (MIP). The distribution of the signal produced by a MIP crossing the 2 cm thick VZERO scintillator has a Landau shape. To get an accurate simulation of the efficiency for low multiplicity events with this threshold setting, would require an almost perfect reproduction of the Landau by the MC simulation. Therefore we used the QED continuum pair production for the normalization and not Eq. (3).

In addition to exclusive J/ ψ , the FUPC trigger selected $\gamma \gamma \rightarrow$ $\mu^+\mu^-$ events, which are very similar to coherent J/ ψ decays in terms of kinematics and associated event characteristics. This reaction is a standard QED process, which in principle can be calculated with high accuracy. The fact that the photon coupling to the nuclei is $Z\sqrt{\alpha}$ (with Z=82 here) rather than just $\sqrt{\alpha}$ increases the uncertainty of the contribution from higher order terms. Predictions exist where this effect is negligible [26]. However, other studies obtained a 16% reduction in the cross section from higher order terms in Pb-Pb collisions at the LHC [27]. There is also an uncertainty associated with the minimum momentum transfer and the nuclear form factor [28]. Two-photon production of $\mu^+\mu^-$ -pairs from STARLIGHT was used to determine the trigger efficiency [19]. The cross sections from STARLIGHT for two-photon production of e^+e^- and $\mu^+\mu^-$ pairs have previously been compared with results from STAR [29] and PHENIX [9], respectively. The predictions from STARLIGHT have been found to be in good agreement with the experimental results. These results, however, have uncertainties of about 25 to 30%. In the absence of high precision measurements constraining the model, and taking into account the outstanding theoretical issues mentioned above, the uncertainty in the STARLIGHT two-photon cross section is estimated to be 20%.

The cross section for $\gamma\gamma \to \mu^+\mu^-$ can be written in a similar way to Eq. (3) and the ratio of the two is independent of luminosity and of the trigger efficiency:

$$\frac{\mathrm{d}\sigma_{\mathrm{J}/\psi}^{\mathrm{coh}}}{\mathrm{d}y} = \frac{1}{BR(\mathrm{J}/\psi \to \mu^{+}\mu^{-})} \cdot \frac{N_{\mathrm{J}/\psi}^{\mathrm{coh}}}{N_{\gamma\gamma}} \cdot \frac{(\mathrm{Acc} \times \varepsilon)_{\gamma\gamma}}{(\mathrm{Acc} \times \varepsilon)_{\mathrm{J}/\psi}} \cdot \frac{\sigma_{\gamma\gamma}}{\Delta y}, \quad (4)$$

where $N_{\gamma\gamma}$ was obtained by counting the number of events in the invariant mass intervals $2.2 < M_{\rm inv} < 2.6~{\rm GeV/}c^2~(N_{\gamma\gamma}=43\pm7({\rm stat}))$ and $3.5 < M_{\rm inv} < 6~{\rm GeV/}c^2~(N_{\gamma\gamma}=15\pm4({\rm stat}))$, to avoid contamination from the J/ ψ peak. To determine $\sigma_{\gamma\gamma}$ STARLIGHT [19] was used. The cross section for dimuon invariant mass between $2.2 < M_{\rm inv} < 2.6~{\rm GeV/}c^2$ or $3.5 < M_{\rm inv} < 6~{\rm GeV/}c^2$, dimuon rapidity in the interval -3.6 < y < -2.6, and each muon satisfying $-3.7 < \eta_{1,2} < -2.5$ is $\sigma_{\gamma\gamma}=17.4~{\rm \mu b}~(\sigma_{\gamma\gamma}=13.7~{\rm \mu b}$ and $\sigma_{\gamma\gamma}=3.7~{\rm \mu b}$ for the low and high invariant mass intervals, respectively). The $({\rm Acc} \times \varepsilon)_{\gamma\gamma}$ for events satisfying the same selection was calculated using events from STARLIGHT folded with the detector simulation as described above. The data cuts applied to the Monte Carlo sample were the same as those applied for the J/ ψ data analysis, resulting in a $({\rm Acc} \times \varepsilon)_{\gamma\gamma}$ of 42.1% (37.9% for $2.2 < M_{\rm inv} < 2.6~{\rm GeV/}c^2$ and 57.5% for $3.5 < M_{\rm inv} < 6~{\rm GeV/}c^2$).

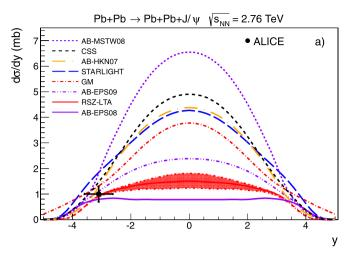
A possible source of inefficiency comes from correlated QED pair production, *i.e.* interactions which produce both a J/ψ and a low mass e^+e^- -pair (the latter has a very large cross section), with one of the electrons hitting the VZERO-A detector and thus vetoing the event. This effect was studied with data, in a sample collected with comparable luminosity by a control trigger, requiring a coincidence of at least two muons in the muon arm trigger with hits in both the VZERO-A and VZERO-C. Two J/ψ events were found in this sample, giving an upper limit on the inefficiency smaller than 2%.

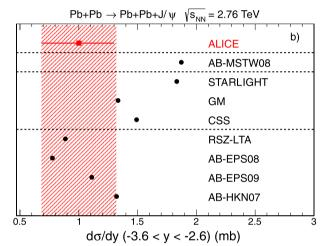
Since the kinematic distributions of the muons from J/ψ decays and $\gamma\gamma$ processes are different, the systematic uncertainties on the corresponding (Acc \times ε) corrections coming from the uncertainties on the muon trigger and reconstruction efficiencies do not exactly cancel out in Eq. (4). In order to account for this effect, a 50% correlation factor has been estimated, conservatively, when computing the systematic uncertainty on the ratio. The sources of the systematic error are summarized in Table 1. The final result is a differential cross section for coherent J/ψ production of $d\sigma^{\rm coh}_{I/\psi}/dy=1.00\pm0.18({\rm stat})^{+0.24}_{-0.26}({\rm syst})$ mb.

The cross section is compared with calculations from various models [5,11–14] in Fig. 3. The differences between the models come mainly from the way the photonuclear interaction is treated. The predictions can be divided into three categories:

- i) those that include no nuclear effects (AB-MSTW08, see below for definition). In this approach, all nucleons contribute to the scattering, and the forward scattering differential cross section, $d\sigma/dt$ at t=0 (t is the momentum transfer from the target nucleus squared), scales with the number of nucleons squared, A^2 ;
- ii) models that use a Glauber approach to calculate the number of nucleons contributing to the scattering (STARLIGHT, GM, and CSS). The reduction in the calculated cross section depends on the total J/ψ -nucleon cross section;
- iii) partonic models, where the cross section is proportional to the nuclear gluon distribution squared (AB-EPS08, AB-EPS09, AB-HKN07, and RSZ-LTA).

STARLIGHT uses the latest HERA data on exclusive J/ψ production in photon–proton interactions [20,21] as input to calcu-





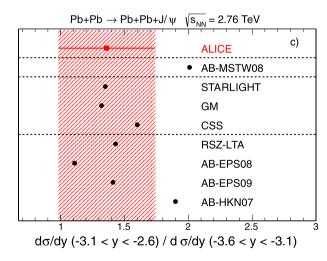


Fig. 3. Measured coherent differential cross section of J/ ψ photoproduction in ultraperipheral Pb-Pb collisions at $\sqrt{s_{\rm NN}}=2.76$ TeV. The error is the quadratic sum of the statistical and systematic errors. The theoretical calculations described in the text are also shown. The rapidity distributions are shown in a), b) shows the cross section integrated over -3.6 < y < -2.6, and c) shows the ratio of the cross sections in the rapidity intervals -3.1 < y < -2.6 and -3.6 < y < -3.1. The dashed lines in the lower two plots indicate the three model categories discussed in the

late the corresponding photon-nucleus cross section. The model by Goncalves and Machado (GM) [13] calculates the J/ψ -nucleon cross section from the Color Dipole model, whereas Cisek, Szczurek,

and Schäfer (CSS) [14] use the essentially equivalent k_{\perp} -factorization approach. The difference of about 25% between the two calculations is due to different treatment of the nucleon gluon distribution at low x (gluon saturation), and the way in which it affects the dipole-nucleon cross section.

Calculations by Adeluyi and Bertulani (AB) [12] and by Rebyakova, Strikman, and Zhalov (RSZ) [5] are based on perturbative QCD. The calculations by Rebyakova $et\ al.$ use a cross section for exclusive J/ ψ photoproduction on a proton target calculated from leading order perturbative QCD within the leading log approximation. The calculations use the integrated gluon density distribution in the proton determined by the Durham-PNPI group from data on exclusive J/ ψ production at HERA [4]. The modification to the nuclear gluon distribution has been calculated in the Leading Twist Approximation [30] and is based on using the DGLAP evolution equations and the HERA diffractive parton density distributions.

Adeluyi and Bertulani constrain the nucleon parton distributions to be consistent with data on exclusive vector meson production in photon–proton interactions. The photonuclear cross section is then calculated using different standard parameterizations of the nuclear gluon distribution functions (EPS08, EPS09, and HKN07). For comparison, they also performed calculations where the constrained nucleon gluon distribution function is scaled with the number of nucleons without shadowing or other nuclear effects (AB-MSTW08).

In the region of interest here, -3.6 < y < -2.6, the sensitivity to shadowing is reduced compared with that at mid-rapidity. Away from mid-rapidity, there is a two-fold ambiguity in the photon energy and the momentum transfer from the nucleus acting as photon target. For example, a J/ψ produced at y=3 corresponds to a photon–proton centre-of-mass energy of either $W_{\gamma p}=414$ GeV or $W_{\gamma p}=21$ GeV. These two energies in turn correspond to values of x of about 5×10^{-5} and 2×10^{-2} , respectively. According to STARLIGHT interactions with $W_{\gamma p}=21$ GeV contribute 94% of the cross section, while events with $W_{\gamma p}=414$ GeV contribute only 6%. The total $d\sigma_{J/\psi}^{\rm coh}/dy$ at y=3 is therefore mainly sensitive to the gluon distribution around $x=2\times 10^{-2}$.

The measured cross section, $d\sigma_{J/\psi}^{\rm coh}/dy=1.00\pm 1000$

 $0.18(stat)^{+0.24}_{-0.26}(syst)$ mb, is compared with the model predictions in Fig. 3 a). Fig. 3 b) shows a comparison of the cross section integrated over the range -3.6 < y < -2.6. The models with largest deviations from the measured value are STARLIGHT and AB-MSTW08, which both deviate by about 3 standard deviations if the statistical and systematic errors are added in quadrature. Best agreement (within one standard deviation) is seen for the models RSZ-LTA, AB-EPS09, and AB-EPS08, which include nuclear gluon shadowing. A further check can be performed by dividing the rapidity interval in two and determining the ratio of the cross sections in each interval. This has the advantage that some parts of the systematic errors cancel, and the dominant remaining error is the statistical error. The result is $R = \sigma(-3.1 < y < -2.6)$ $\sigma(-3.6 < y < -3.1) = 1.36 \pm 0.36 \text{(stat)} \pm 0.19 \text{(syst)}$. The systematic error includes the uncertainties in the signal extraction and in the trigger and reconstruction efficiency. The measured ratio is compared with that from the models in Fig. 3 c). The only models which deviate by more than one standard deviation are AB-MSTW08 and AB-HKN07 (1.7 and 1.5 standard deviations, respectively).

In summary, the first LHC measurement on exclusive photoproduction of J/ψ in Pb–Pb collisions at $\sqrt{s_{\rm NN}}=2.76$ TeV has been presented and compared with model calculations. The AB–MSTW08 model, which assumes that the forward scattering cross section scales with the number of nucleons squared, disagrees with the measurement, both for the value of the cross section

and for the ratio of the two rapidity intervals, and is strongly disfavoured. STARLIGHT deviates by nearly three standard deviations in the cross section and is also disfavoured. Best agreement is found with models which include nuclear gluon shadowing consistent with the EPS09 or EPS08 parameterizations (RSZ-LTA, AB-EPS09, and AB-EPS08).

Acknowledgements

The ALICE Collaboration would like to thank all its engineers and technicians for their invaluable contributions to the construction of the experiment and the CERN accelerator teams for the outstanding performance of the LHC complex.

The ALICE Collaboration acknowledges the following funding agencies for their support in building and running the ALICE detector: Calouste Gulbenkian Foundation from Lisbon and Swiss Fonds Kidagan, Armenia; Conselho Nacional de Desenvolvimento Científico e Tecnológico (CNPq), Financiadora de Estudos e Projetos (FINEP), Fundação de Amparo à Pesquisa do Estado de São Paulo (FAPESP); National Natural Science Foundation of China (NSFC), the Chinese Ministry of Education (CMOE) and the Ministry of Science and Technology of China (MSTC); Ministry of Education and Youth of the Czech Republic; Danish Natural Science Research Council, the Carlsberg Foundation and the Danish National Research Foundation; The European Research Council under the European Community's Seventh Framework Programme; Helsinki Institute of Physics and the Academy of Finland: French CNRS-IN2P3, the 'Region Pays de Loire', 'Region Alsace', 'Region Auvergne' and CEA. France: German BMBF and the Helmholtz Association: General Secretariat for Research and Technology, Ministry of Development, Greece; Hungarian OTKA and National Office for Research and Technology (NKTH); Department of Atomic Energy and Department of Science and Technology of the Government of India; Istituto Nazionale di Fisica Nucleare (INFN) of Italy; MEXT Grant-in-Aid for Specially Promoted Research, Japan; Joint Institute for Nuclear Research, Dubna; National Research Foundation of Korea (NRF); CONACYT, DGAPA, México, ALFA-EC and the HELEN Program (High-Energy Physics Latin-American-European Network); Stichting voor Fundamenteel Onderzoek der Materie (FOM) and the Nederlandse Organisatie voor Wetenschappelijk Onderzoek (NWO), Netherlands; Research Council of Norway (NFR); Polish Ministry of Science and Higher Education; National Authority for Scientific Research - NASR (Autoritatea Națională pentru Cercetare Științifică -ANCS); Federal Agency of Science of the Ministry of Education and Science of Russian Federation, International Science and Technology Center, Russian Academy of Sciences, Russian Federal Agency of Atomic Energy, Russian Federal Agency for Science and Innovations and CERN-INTAS; Ministry of Education of Slovakia; Department of Science and Technology, South Africa; CIEMAT, EELA, Ministerio de Educación y Ciencia of Spain, Xunta de Galicia (Consellería de Educación), CEADEN, Cubaenergía, Cuba, and IAEA (International Atomic Energy Agency); Swedish Research Council (VR) and Knut & Alice Wallenberg Foundation (KAW); Ukraine Ministry of Education and Science; United Kingdom Science and Technology Facilities Council (STFC); The United States Department of Energy, the United States National Science Foundation, the State of Texas, and the State of Ohio.

Open access

This article is published Open Access at sciencedirect.com. It is distributed under the terms of the Creative Commons Attribution License 3.0, which permits unrestricted use, distribution, and reproduction in any medium, provided the original authors and source are credited.

References

- [1] A.J. Baltz, et al., Phys. Rept. 458 (2008) 1.
- [2] C.A. Bertulani, S.R. Klein, J. Nystrand, Ann. Rev. Nucl. Part. Sci. 55 (2005) 271.
- [3] L. Frankfurt, W. Koepf, M. Strikman, Phys. Rev. D 57 (1998) 512.
- [4] A.D. Martin, C. Nockles, M.G. Ryskin, T. Teubner, Phys. Lett. B 662 (2008) 252.
- [5] V. Rebyakova, M. Strikman, M. Zhalov, Phys. Lett. B 710 (2012) 647.
- [6] K.J. Eskola, H. Paukkunen, C.A. Salgado, JHEP 0904 (2009) 065.
- [7] M.G. Ryskin, Z. Phys. C 57 (1993) 89.
- [8] B.I. Abelev, et al., STAR Collaboration, Phys. Rev. C 77 (2008) 034910.
- [9] S. Afanasiev, et al., PHENIX Collaboration, Phys. Lett. B 679 (2009) 321.
- [10] T. Aaltonen, et al., CDF Collaboration, Phys. Rev. Lett. 102 (2009) 242001.
- [11] S.R. Klein, J. Nystrand, Phys. Rev. C 60 (1999) 014903.
- [12] A. Adeluyi, C.A. Bertulani, Phys. Rev. C 85 (2012) 044904.
- [13] V.P. Goncalves, M.V.T. Machado, Phys. Rev. C 84 (2011) 011902.
- [14] A. Cisek, W. Schäfer, A. Szczurek, Phys. Rev. C 86 (2012) 014905.
- [15] K. Aamodt, et al., ALICE Collaboration, IINST 3 (2008) S08002.

- [16] B. Abelev, et al., ALICE Collaboration, arXiv:1203.2436 [nucl-ex].
- K. Aamodt, et al., ALICE Collaboration, Phys. Lett. B 704 (2011) 442;
 B. Abelev, et al., ALICE Collaboration, Phys. Rev. Lett. 109 (2012) 072301.
- [18] STARLIGHT website, http://starlight.hepforge.org/.
- [19] A.J. Baltz, Y. Gorbunov, S.R. Klein, J. Nystrand, Phys. Rev. C 80 (2009) 044902.
- [20] S. Chekanov, et al., ZEUS Collaboration, Eur. Phys. J. C 24 (2002) 345.
- [21] A. Aktas, et al., H1 Collaboration, Eur. Phys. J. C 46 (2006) 585.
- [22] J.E. Gaiser, PhD thesis, SLAC-R-255, 1982.
- [23] T. Sjöstrand, Comput. Phys. Commun. 82 (1994) 74.
- [24] F. Bossu, Z.C. del Valle, A. de Falco, M. Gagliardi, S. Grigoryan, G. Martinez Garcia, arXiv:1103.2394 [nucl-ex].
- [25] J. Beringer, et al., Particle Data Group Collaboration, Phys. Rev. D 86 (2012) 010001.
- [26] K. Hencken, E.A. Kuraev, V. Serbo, Phys. Rev. C 75 (2007) 034903.
- [27] A.J. Baltz, Phys. Rev. C 80 (2009) 034901.
- [28] A.J. Baltz, J. Nystrand, Phys. Rev. C 82 (2010) 027901.
- [29] J. Adams, et al., STAR Collaboration, Phys. Rev. C 70 (2004) 031902.
- [30] L. Frankfurt, M. Strikman, Eur. Phys. J. A 5 (1999) 293.

ALICE Collaboration

B. Abelev bq, J. Adam ai, D. Adamová bw, A.M. Adare dq, M.M. Aggarwal ca, G. Aglieri Rinella ae, M. Agnello ^{ct}, A.G. Agocs ^{bi}, A. Agostinelli ^u, S. Aguilar Salazar ^{be}, Z. Ahammed ^{dm}, A. Ahmad Masoodi ^o, N. Ahmad ^o, S.A. Ahn ^{bk}, S.U. Ahn ^{al}, A. Akindinov ^{au}, D. Aleksandrov ^{cl}, B. Alessandro ^{ct}, R. Alfaro Molina be, A. Alici cq, j, A. Alkin b, E. Almaráz Aviña be, J. Alme ag, T. Alt ak, V. Altini ac, S. Altinpinar p, I. Altsybeev dn, C. Andrei bt, A. Andronic ci, V. Anguelov cf, J. Anielski bc, C. Anson q, T. Antičić ^{cj}, F. Antinori ^{cp}, P. Antonioli ^{cq}, L. Aphecetche ^{cy}, H. Appelshäuser ^{ba}, N. Arbor ^{bm}, S. Arcelli ^u, A. Arend ba, N. Armesto n, R. Arnaldi ct, T. Aronsson dq, I.C. Arsene ci, M. Arslandok ba, A. Asryan dn, A. Augustinus ^{ae}, R. Averbeck ^{ci}, T.C. Awes ^{bx}, J. Äystö ^{am}, M.D. Azmi ^{o,cc}, M. Bach ^{ak}, A. Badalà ^{cv}, Y.W. Baek bl,al, R. Bailhache ba, R. Bala ct, R. Baldini Ferroli J, A. Baldisseri l, F. Baltasar Dos Santos Pedrosa ^{ae}, J. Bán ^{av}, R.C. Baral ^{aw}, R. Barbera ^y, F. Barile ^{ac}, G.G. Barnaföldi ^{bi}, L.S. Barnby ^{cn}, V. Barret ^{bl}, J. Bartke ^{da}, M. Basile ^u, N. Bastid ^{bl}, S. Basu ^{dm}, B. Bathen ^{bc}, G. Batigne ^{cy}, B. Batyunya ^{bh}, C. Baumann ^{ba}, I.G. Bearden ^{bu}, H. Beck ^{ba}, N.K. Behera ^{ao}, I. Belikov ^{bg}, F. Bellini ^u, R. Bellwied ^{dg}, E. Belmont-Moreno ^{be}, G. Bencedi ^{bi}, S. Beole ^t, I. Berceanu ^{bt}, A. Bercuci ^{bt}, Y. Berdnikov ^{by}, D. Berenyi ^{bi}, A.A.E. Bergognon ^{cy}, D. Berzano ^{ct}, L. Betev ^{ae}, A. Bhasin ^{cd}, A.K. Bhati ^{ca}, J. Bhom ^{dk}, N. Bianchi bn, L. Bianchi t, C. Bianchin Z, J. Bielčík ai, J. Bielčíková bw, A. Bilandzic bu, S. Bjelogrlic at, F. Blanco dg, F. Blanco h, D. Blau cl, C. Blume ba, M. Boccioli ae, N. Bock q, S. Böttger az, A. Bogdanov br, H. Bøggild bu, M. Bogolyubsky ar, L. Boldizsár bi, M. Bombara aj, J. Book ba, H. Borel l, A. Borissov dp, F. Bossú cc, M. Botje bv, E. Botta t, B. Boyer aq, E. Braidot bp, P. Braun-Munzinger ci, M. Bregant cy, T. Breitner az, T.A. Browning cg, M. Broz ah, R. Brun ae, E. Bruna t, Ct, G.E. Bruno ac, D. Budnikov ck, H. Buesching ba, S. Bufalino t,ct, O. Busch cf, Z. Buthelezi cc, D. Caballero Orduna dq, D. Caffarri z,cp, X. Cai e, H. Caines dq, E. Calvo Villar co, P. Camerini W, V. Canoa Roman G. Cara Romeo cq, W. Carena ae, F. Carena ^{ae}, N. Carlin Filho ^{dd}, F. Carminati ^{ae}, A. Casanova Díaz ^{bn}, J. Castillo Castellanos ^l, J.F. Castillo Hernandez ci, E.A.R. Casula V, V. Catanescu bt, C. Cavicchioli ae, C. Ceballos Sanchez g, J. Cepila ^{ai}, P. Cerello ^{ct}, B. Chang ^{am,dt}, S. Chapeland ^{ae}, J.L. Charvet ^l, S. Chattopadhyay ^{dm}, S. Chattopadhyay ^{cm}, I. Chawla ^{ca}, M. Cherney ^{bz}, C. Cheshkov ^{ae,df}, B. Cheynis ^{df}, V. Chibante Barroso ^{ae}, D.D. Chinellato ^{dg}, P. Chochula ^{ae}, M. Chojnacki ^{bu,at}, S. Choudhury ^{dm}, P. Christakoglou ^{bv}, C.H. Christensen ^{bu}, P. Christiansen ^{ad}, T. Chujo ^{dk}, S.U. Chung ^{ch}, C. Cicalo ^{cw}, L. Cifarelli ^{u,ae,j}, F. Cindolo ^{cq}, J. Cleymans cc, F. Coccetti J, F. Colamaria ac, D. Colella ac, G. Conesa Balbastre bm, Z. Conesa del Valle ae, G. Contin W, J.G. Contreras I, T.M. Cormier dp, Y. Corrales Morales t, P. Cortese ab, I. Cortés Maldonado a, M.R. Cosentino bp, F. Costa ae, M.E. Cotallo h, E. Crescio i, P. Crochet bl, E. Cruz Alaniz be, E. Cuautle bd, L. Cunqueiro bn, A. Dainese z,cp, H.H. Dalsgaard bu, A. Danu ay, D. Das cm, K. Das cm, I. Das aq, A. Dash de, S. Dash ao, S. De dm, G.O.V. de Barros dd, A. De Caro aa,j, G. de Cataldo cs, J. de Cuveland ak, A. De Falco v, D. De Gruttola aa, H. Delagrange cy, A. Deloff bs, N. De Marco ct, E. Dénes bi, S. De Pasquale aa, A. Deppman ^{dd}, G. D Erasmo ^{ac}, R. de Rooij ^{at}, M.A. Diaz Corchero ^h, D. Di Bari ^{ac}, T. Dietel ^{bc},

C. Di Giglio ac, S. Di Liberto cr, A. Di Mauro ae, P. Di Nezza n, R. Divià ae, Ø. Djuvsland p, A. Dobrin dp, ad, T. Dobrowolski s, I. Domínguez d, B. Dönigus ci, O. Dordic s, O. Driga cy, A.K. Dubey dm, A. Dubla at,

L. Ducroux ^{df}, P. Dupieux ^{bl}, A.K. Dutta Majumdar ^{cm}, M.R. Dutta Majumdar ^{dm}, D. Elia ^{cs},

D. Emschermann bc, H. Engel az, B. Erazmus ae,cy, H.A. Erdal ag, B. Espagnon aq, M. Estienne cy, S. Esumi dk, D. Evans ^{cn}, G. Eyyubova ^s, D. Fabris ^{z,cp}, J. Faivre ^{bm}, D. Falchieri ^u, A. Fantoni ^{bn}, M. Fasel ^{ci}, R. Fearick ^{cc}, D. Fehlker p, L. Feldkamp bc, D. Felea ay, A. Feliciello ct, B. Fenton-Olsen bp, G. Feofilov dn, A. Fernández Téllez^a, A. Ferretti^t, R. Ferretti^{ab}, A. Festanti^z, J. Figiel^{da}, M.A.S. Figueredo^{dd}, S. Filchagin ^{ck}, D. Finogeev ^{as}, F.M. Fionda ^{ac}, E.M. Fiore ^{ac}, M. Floris ^{ae}, S. Foertsch ^{cc}, P. Foka ^{ci}, S. Fokin ^{cl}, E. Fragiacomo ^{cu}, A. Francescon ^{ae,z}, U. Frankenfeld ^{ci}, U. Fuchs ^{ae}, C. Furget ^{bm}, M. Fusco Girard ^{aa}, J.J. Gaardhøje ^{bu}, M. Gagliardi ^t, A. Gago ^{co}, M. Gallio ^t, D.R. Gangadharan ^q, P. Ganoti ^{bx}, C. Garabatos ^{ci}, E. Garcia-Solis ^k, I. Garishvili ^{bq}, J. Gerhard ^{ak}, M. Germain ^{cy}, C. Geuna ¹, A. Gheata ^{ae}, M. Gheata ^{ay,ae}, P. Ghosh ^{dm}, P. Gianotti ^{bn}, M.R. Girard ^{do}, P. Giubellino ^{ae}, E. Gladysz-Dziadus ^{da}, P. Glässel ^{cf}, R. Gomez ^{dc,i}, E.G. Ferreiro ⁿ, L.H. González-Trueba ^{be}, P. González-Zamora ^h, S. Gorbunov ^{ak}, A. Goswami ce, S. Gotovac z, V. Grabski be, L.K. Graczykowski do, R. Grajcarek f, A. Grelli t, C. Grigoras e, A. Grigoras ^{ae}, V. Grigoriev ^{br}, A. Grigoryan ^{dr}, S. Grigoryan ^{bh}, B. Grinyov ^b, N. Grion ^{cu}, P. Gros ^{ad}, J.F. Grosse-Oetringhaus ^{ae}, J.-Y. Grossiord ^{df}, R. Grosso ^{ae}, F. Guber ^{as}, R. Guernane ^{bm}, C. Guerra Gutierrez co, B. Guerzoni u, M. Guilbaud df, K. Gulbrandsen bu, H. Gulkanyan dr, T. Gunji dj, A. Gupta cd, R. Gupta cd, Ø. Haaland p, C. Hadjidakis aq, M. Haiduc ay, H. Hamagaki dj, G. Hamar bi, B.H. Han^r, L.D. Hanratty^{cn}, A. Hansen^{bu}, Z. Harmanová-Tóthová^{aj}, J.W. Harris^{dq}, M. Hartig^{ba}, A. Harton^k, D. Hasegan^{ay}, D. Hatzifotiadou^{cq}, A. Hayrapetyan^{ae,dr}, S.T. Heckel^{ba}, M. Heide^{bc}, H. Helstrup^{ag}, A. Herghelegiu^{bt}, G. Herrera Corralⁱ, N. Herrmann^{cf}, B.A. Hess^{dl}, K.F. Hetland^{ag}, B. Hicks^{dq}, B. Hippolyte^{bg}, Y. Hori^{dj}, P. Hristov^{ae}, I. Hřivnáčová^{aq}, M. Huang^p, T.J. Humanic^q, D.S. Hwang ^r, R. Ichou ^{bl}, R. Ilkaev ^{ck}, I. Ilkiv ^{bs}, M. Inaba ^{dk}, E. Incani ^v, G.M. Innocenti ^t, P.G. Innocenti ^{ae}, M. Ippolitov ^{cl}, M. Irfan ^o, C. Ivan ^{ci}, V. Ivanov ^{by}, A. Ivanov ^{dn}, M. Ivanov ^{ci}, O. Ivanytskyi ^b, A. Jacholkowski ^y, P.M. Jacobs ^{bp}, H.J. Jang ^{bk}, R. Janik ^{ah}, M.A. Janik ^{do}, P.H.S.Y. Jayarathna ^{dg}, S. Jena ^{ao}, D.M. Jha ^{dp}, R.T. Jimenez Bustamante ^{bd}, P.G. Jones ^{cn}, H. Jung ^{al}, A. Jusko ^{cn}, A.B. Kaidalov ^{au}, S. Kalcher ^{ak}, P. Kaliňák ^{av}, T. Kalliokoski ^{am}, A. Kalweit ^{bb,ae}, J.H. Kang ^{dt}, V. Kaplin ^{br}, A. Karasu Uysal ^{ae,ds}, O. Karavichev as, T. Karavicheva s, E. Karpechev s, A. Kazantsev cl, U. Kebschull az, R. Keidel du, S.A. Khan dm, P. Khan cm, M.M. Khan o, A. Khanzadeev by, Y. Kharlov ar, B. Kileng ag, M. Kim dt, S. Kim r, D.J. Kim am, D.W. Kim al, J.H. Kim r, J.S. Kim al, T. Kim dt, M. Kim al, B. Kim dt, S. Kirsch ak, I. Kisel ak, S. Kiselev au, A. Kisiel do, J.L. Klay d, J. Klein cf, C. Klein-Bösing bc, M. Kliemant ba, A. Kluge ae, M.L. Knichel ^{ci}, A.G. Knospe ^{db}, K. Koch ^{cf}, M.K. Köhler ^{ci}, T. Kollegger ^{ak}, A. Kolojvari ^{dn}, V. Kondratiev ^{dn}, N. Kondratyeva ^{br}, A. Konevskikh ^{as}, R. Kour ^{cn}, M. Kowalski ^{da}, S. Kox ^{bm}, G. Koyithatta Meethaleveedu ^{ao}, J. Kral ^{am}, I. Králik ^{av}, F. Kramer ^{ba}, A. Kravčáková ^{aj}, T. Krawutschke ^{cf, af}, M. Krelina ^{ai}, M. Kretz ^{ak}, M. Krizek ^{am}, M. Krus ^{ai}, E. Kryshen ^{by}, M. Krzewicki ^{ci}, Y. Kucheriaev ^{cl}, T. Kugathasan ^{ae}, C. Kuhn bg, P.G. Kuijer bv, I. Kulakov ba, J. Kumar ao, P. Kurashvili bs, A.B. Kurepin as, A. Kurepin as, A. Kuryakin ck, S. Kushpil bw, V. Kushpil bw, H. Kvaerno s, M.J. Kweon cf, Y. Kwon dt, P. Ladrón de Guevara bd, I. Lakomov aq, R. Langoy P, S.L. La Pointe at, C. Lara az, A. Lardeux cy, P. La Rocca y, R. Lea^w, M. Lechman ae, K.S. Lee al, G.R. Lee^{cn}, S.C. Lee al, J. Lehnert ba, M. Lenhardt ci, V. Lenti cs, H. León be, M. Leoncino ct, I. León Monzón dc, H. León Vargas ba, P. Lévai bi, J. Lien p, R. Lietava cn, S. Lindal^s, V. Lindenstruth ak, C. Lippmann ci, ae, M.A. Lisa q, H.M. Ljunggren ad, P.I. Loenne p, V.R. Loggins dp, V. Loginov br, S. Lohn ae, D. Lohner cf, C. Loizides bp, K.K. Loo am, X. Lopez bl, E. López Torres ^g, G. Løvhøiden ^s, X.-G. Lu ^{cf}, P. Luettig ^{ba}, M. Lunardon ^z, J. Luo ^e, G. Luparello ^{at}, C. Luzzi ae, K. Ma e, R. Ma dq, D.M. Madagodahettige-Don dg, A. Maevskaya as, M. Mager bb, ae, D.P. Mahapatra aw, A. Maire cf, M. Malaev by, I. Maldonado Cervantes bd, L. Malinina bh, 1, D. Mal'Kevich au, P. Malzacher ci, A. Mamonov ck, L. Manceau ct, L. Mangotra cd, V. Manko cl, F. Manso bl, V. Manzari cs, Y. Mao ^e, M. Marchisone ^{bl,t}, J. Mareš ^{ax}, G.V. Margagliotti ^{w,cu}, A. Margotti ^{cq}, A. Marín ^{ci}, C.A. Marin Tobon ae, C. Markert db, M. Marquard ba, I. Martashvili di, N.A. Martin ci, P. Martinengo ae, M.I. Martínez a, A. Martínez Davalos be, G. Martínez García cy, Y. Martynov b, A. Mas cy, S. Masciocchi ci, M. Masera^t, A. Masoni^{cw}, L. Massacrier^{cy}, A. Mastroserio^{ac}, Z.L. Matthews^{cn}, A. Matyja^{da,cy}, C. Mayer^{da}, J. Mazer ^{di}, M.A. Mazzoni ^{cr}, F. Meddi ^x, A. Menchaca-Rocha ^{be}, J. Mercado Pérez ^{cf}, M. Meres ^{ah}, Y. Miake ^{dk}, L. Milano ^t, J. Milosevic ^{s,2}, A. Mischke ^{at}, A.N. Mishra ^{ce}, D. Miśkowiec ^{ci,ae}, C. Mitu ^{ay}, S. Mizuno dk, J. Mlynarz dp, B. Mohanty dm, L. Molnar bi, ae, bg, L. Montaño Zetina i, M. Monteno ct, E. Montes h, T. Moon dt, M. Morando Z, D.A. Moreira De Godoy dd, S. Moretto Z, A. Morsch ae, V. Muccifora h, E. Mudnic z, S. Muhuri dm, M. Mukherjee dm, H. Müller ae, M.G. Munhoz dd, L. Musa ae,

A. Musso ^{ct}, B.K. Nandi ^{ao}, R. Nania ^{cq}, E. Nappi ^{cs}, C. Nattrass ^{di}, S. Navin ^{cn}, T.K. Nayak ^{dm}, S. Nazarenko ^{ck}, A. Nedosekin ^{au}, M. Nicassio ^{ac}, M. Niculescu ^{ay,ae}, B.S. Nielsen ^{bu}, T. Niida ^{dk}, S. Nikolaev ^{cl}, V. Nikolic ^{cj}, V. Nikulin by, S. Nikulin cl, B.S. Nilsen bz, M.S. Nilsson s, F. Noferini cq, j, P. Nomokonov bh, G. Nooren at, N. Novitzky am, A. Nyanin cl, A. Nyatha ao, C. Nygaard bu, J. Nystrand p,*, A. Ochirov dn, H. Oeschler bb,ae, S.K. Oh al, S. Oh dq, J. Oleniacz do, A.C. Oliveira Da Silva dd, C. Oppedisano ct, A. Ortiz Velasquez ad,bd, A. Oskarsson ad, P. Ostrowski do, J. Otwinowski ci, K. Oyama cf, K. Ozawa dj, Y. Pachmayer cf, M. Pachr ai, F. Padilla ^t, P. Pagano ^{aa}, G. Paić ^{bd}, F. Painke ^{ak}, C. Pajares ⁿ, S.K. Pal ^{dm}, A. Palaha ^{cn}, A. Palmeri ^{cv}, V. Papikyan ^{dr}, G.S. Pappalardo ^{cv}, W.J. Park ^{ci}, A. Passfeld ^{bc}, B. Pastirčák ^{av}, D.I. Patalakha ^{ar}, V. Paticchio ^{cs}, A. Pavlinov dp, T. Pawlak do, T. Peitzmann at, H. Pereira Da Costa l, E. Pereira De Oliveira Filho dd, D. Peresunko cl, C.E. Pérez Lara bv, E. Perez Lezama bd, D. Perini ae, D. Perrino ac, W. Peryt do, A. Pesci cq, V. Peskov ae, bd, Y. Pestov c, V. Petráček di, M. Petran di, M. Petris bt, P. Petrov cn, M. Petrovici bt, C. Petta y, S. Piano ^{cu}, A. Piccotti ^{ct}, M. Pikna ^{ah}, P. Pillot ^{cy}, O. Pinazza ^{ae}, L. Pinsky ^{dg}, N. Pitz ^{ba}, D.B. Piyarathna ^{dg}, M. Planinic ^{cj}, M. Płoskoń ^{bp}, J. Pluta ^{do}, T. Pocheptsov ^{bh}, S. Pochybova ^{bi}, P.L.M. Podesta-Lerma ^{dc}, M.G. Poghosyan ^{ae,t}, K. Polák ^{ax}, B. Polichtchouk ^{ar}, A. Pop ^{bt}, S. Porteboeuf-Houssais ^{bl}, V. Pospíšil ^{ai}, B. Potukuchi ^{cd}, S.K. Prasad ^{dp}, R. Preghenella ^{cq,j}, F. Prino ^{ct}, C.A. Pruneau ^{dp}, I. Pshenichnov ^{as}, G. Puddu ^v, A. Pulvirenti ^y, V. Punin ^{ck}, M. Putiš ^{aj}, J. Putschke ^{dp}, E. Quercigh ^{ae}, H. Qvigstad ^s, A. Rachevski ^{cu}, A. Rademakers ^{ae}, T.S. Räihä ^{am}, J. Rak ^{am}, A. Rakotozafindrabe ¹, L. Ramello ^{ab}, A. Ramírez Reyes ⁱ, R. Raniwala ce, S. Raniwala ce, S.S. Räsänen am, B.T. Rascanu ba, D. Rathee ca, K.F. Read di, J.S. Real bm, K. Redlich bs, bf, R.J. Reed dq, A. Rehman P, P. Reichelt ba, M. Reicher at, R. Renfordt ba, A.R. Reolon bn, A. Reshetin as, F. Rettig ak, J.-P. Revol ae, K. Reygers cf, L. Riccati ct, R.A. Ricci bo, T. Richert ad, M. Richter s, P. Riedler ae, W. Riegler ae, F. Riggi y,cv, M. Rodríguez Cahuantzi a, A. Rodriguez Manso bv, K. Røed p,s, D. Rohr ak, D. Röhrich p, R. Romita ci, F. Ronchetti bn, P. Rosnet bl, S. Rossegger ae, A. Rossi ae,z, P. Roy cm, C. Roy ^{bg}, A.J. Rubio Montero ^h, R. Rui ^w, R. Russo ^t, E. Ryabinkin ^{cl}, A. Rybicki ^{da}, S. Sadovsky ^{ar}, K. Šafařík ^{ae}, R. Sahoo ^{ap}, P.K. Sahu ^{aw}, J. Saini ^{dm}, H. Sakaguchi ^{an}, S. Sakai ^{bp}, D. Sakata ^{dk}, C.A. Salgado ⁿ, I. Salzwedel q, S. Sambyal cd, V. Samsonov by, X. Sanchez Castro bg, L. Šándor av, A. Sandoval be, S. Sano dj, M. Sano dk, R. Santoro de, J. J. Sarkamo am, E. Scapparone cq, F. Scarlassara Z, R.P. Scharenberg cg, C. Schiaua bt, R. Schicker cf, H.R. Schmidt dl, C. Schmidt ci, S. Schreiner ae, S. Schuchmann ba, J. Schukraft ae, T. Schuster dq, Y. Schutz ae, cy, K. Schwarz ci, K. Schweda ci, G. Scioli u, E. Scomparin ct, R. Scott di, G. Segato^z, I. Selyuzhenkov^{ci}, S. Senyukov^{bg}, J. Seo^{ch}, S. Serci^v, E. Serradilla^{h,be}, A. Sevcenco^{ay}, A. Shabetai ^{cy}, G. Shabratova ^{bh}, R. Shahoyan ^{ae}, S. Sharma ^{cd}, N. Sharma ^{ca,di}, S. Rohni ^{cd}, K. Shigaki ^{an}, K. Shtejer^g, Y. Sibiriak ^{cl}, M. Siciliano ^t, E. Sicking ^{ae}, S. Siddhanta ^{cw}, T. Siemiarczuk ^{bs}, D. Silvermyr ^{bx}, C. Silvestre ^{bm}, G. Simatovic ^{bd}, G. Simonetti ^{ae}, R. Singaraju ^{dm}, R. Singh ^{cd}, S. Singha ^{dm}, V. Singhal ^{dm}, T. Sinha ^{cm}, B.C. Sinha ^{dm}, B. Sitar ^{ah}, M. Sitta ^{ab}, T.B. Skaali ^s, K. Skjerdal ^p, R. Smakal ^{ai}, N. Smirnov ^{dq}, R.J.M. Snellings ^{at}, C. Søgaard ^{bu,ad}, R. Soltz ^{bq}, H. Son ^r, J. Song ^{ch}, M. Song ^{dt}, C. Soos ^{ae}, F. Soramel ^z, I. Sputowska ^{da}, M. Spyropoulou-Stassinaki ^{cb}, B.K. Srivastava ^{cg}, J. Stachel ^{cf}, I. Stan ^{ay}, I. Stan ^{ay}, G. Stefanek bs, M. Steinpreis q, E. Stenlund ad, G. Steyn cc, J.H. Stiller cf, D. Stocco cy, M. Stolpovskiy ar, P. Strmen ah, A.A.P. Suaide dd, M.A. Subieta Vásquez t, T. Sugitate an, C. Suire aq, R. Sultanov au, M. Šumbera bw, T. Susa cj, T.J.M. Symons bp, A. Szanto de Toledo dd, I. Szarka ah, A. Szczepankiewicz da, ae, A. Szostak ^p, M. Szymański ^{do}, J. Takahashi ^{de}, J.D. Tapia Takaki ^{aq}, A. Tarantola Peloni ^{ba}, A. Tarazona Martinez ae, A. Tauro ae, G. Tejeda Muñoz a, A. Telesca ae, C. Terrevoli ac, J. Thäder ci, D. Thomas at, R. Tieulent df, A.R. Timmins dg, D. Tlusty ai, A. Toia ak, z, cp, H. Torii dj, L. Toscano ct, V. Trubnikov ^b, D. Truesdale ^q, W.H. Trzaska ^{am}, T. Tsuji ^{dj}, A. Tumkin ^{ck}, R. Turrisi ^{cp}, T.S. Tveter ^s, J. Ulery ^{ba}, K. Ullaland ^p, J. Ulrich ^{bj,az}, A. Uras ^{df}, J. Urbán ^{aj}, G.M. Urciuoli ^{cr}, G.L. Usai ^v, M. Vajzer ^{ai,bw}, M. Vala ^{bh,av}, L. Valencia Palomo ^{aq}, S. Vallero ^{cf}, P. Vande Vyvre ^{ae}, M. van Leeuwen ^{at}, L. Vannucci ^{bo}, A. Vargas a, R. Varma ao, M. Vasileiou cb, A. Vasiliev cl, V. Vechernin dn, M. Veldhoen at, M. Venaruzzo w, E. Vercellin^t, S. Vergara^a, R. Vernet^f, M. Verweij^{at}, L. Vickovic^{cz}, G. Viesti^z, Z. Vilakazi^{cc}, O. Villalobos Baillie ^{cn}, Y. Vinogradov ^{ck}, A. Vinogradov ^{cl}, L. Vinogradov ^{dn}, T. Virgili ^{aa}, Y.P. Viyogi ^{dm}, A. Vodopyanov bh, K. Voloshin au, S. Voloshin dp, G. Volpe ae, B. von Haller ae, D. Vranic ci, J. Vrláková aj, B. Vulpescu^{bl}, A. Vyushin^{ck}, B. Wagner^p, V. Wagner^{ai}, R. Wan^e, D. Wang^e, Y. Wang^e, M. Wang^e, Y. Wang cf, K. Watanabe dk, M. Weber dg, J.P. Wessels ae, bc, U. Westerhoff bc, J. Wiechula dl, J. Wikne s M. Wilde bc, A. Wilk bc, G. Wilk bs, M.C.S. Williams cq, B. Windelband cf, L. Xaplanteris Karampatsos db, C.G. Yaldo ^{dp}, Y. Yamaguchi ^{dj}, H. Yang ^{l,at}, S. Yang ^p, S. Yasnopolskiy ^{cl}, J. Yi ^{ch}, Z. Yin ^e, I.-K. Yoo ^{ch},

J. Yoon ^{dt}, W. Yu ^{ba}, X. Yuan ^e, I. Yushmanov ^{cl}, V. Zaccolo ^{bu}, C. Zach ^{ai}, C. Zampolli ^{cq}, S. Zaporozhets ^{bh}, A. Zarochentsev ^{dn}, P. Závada ^{ax}, N. Zaviyalov ^{ck}, H. Zbroszczyk ^{do}, P. Zelnicek ^{az}, I.S. Zgura ^{ay}, M. Zhalov ^{by}, H. Zhang ^e, X. Zhang ^{bl,e}, D. Zhou ^e, F. Zhou ^e, Y. Zhou ^{at}, J. Zhu ^e, J. Zhu ^e, X. Zhu ^e, H. Zhu ^e, A. Zichichi ^{u,j}, A. Zimmermann ^{cf}, G. Zinovjev ^b, Y. Zoccarato ^{df}, M. Zynovyev ^b, M. Zyzak ^{ba}

```
<sup>a</sup> Benemérita Universidad Autónoma de Puebla, Puebla, Mexico
```

- ^b Bogolyubov Institute for Theoretical Physics, Kiev, Ukraine
- ^c Budker Institute for Nuclear Physics, Novosibirsk, Russia
- ^d California Polytechnic State University, San Luis Obispo, CA, United States
- e Central China Normal University, Wuhan, China
- f Centre de Calcul de l'IN2P3, Villeurbanne, France
- ^g Centro de Aplicaciones Tecnológicas y Desarrollo Nuclear (CEADEN), Havana, Cuba
- ^h Centro de Investigaciones Energéticas Medioambientales y Tecnológicas (CIEMAT), Madrid, Spain
- ⁱ Centro de Investigación y de Estudios Avanzados (CINVESTAV), Mexico City and Mérida, Mexico
- ^j Centro Fermi Centro Studi e Ricerche e Museo Storico della Fisica "Enrico Fermi", Rome, Italy
- k Chicago State University, Chicago, United States
- ¹ Commissariat à l'Energie Atomique, IRFU, Saclay, France
- ^m COMSATS Institute of Information Technology (CIIT), Islamabad, Pakistan
- ⁿ Departamento de Física de Partículas and IGFAE, Universidad de Santiago de Compostela, Santiago de Compostela, Spain
- O Department of Physics Aligarh Muslim University, Aligarh, India
- P Department of Physics and Technology, University of Bergen, Bergen, Norway
- ^q Department of Physics, Ohio State University, Columbus, OH, United States
- ^r Department of Physics, Sejong University, Seoul, South Korea
- s Department of Physics, University of Oslo, Oslo, Norway
- ^t Dipartimento di Fisica dell'Università and Sezione INFN, Turin, Italy
- ^u Dipartimento di Fisica dell'Università and Sezione INFN. Bologna, Italy
- V Dipartimento di Fisica dell'Università and Sezione INFN, Cagliari, Italy
- w Dipartimento di Fisica dell'Università and Sezione INFN, Trieste, Italy
- ^x Dipartimento di Fisica dell'Università 'La Sapienza' and Sezione INFN, Rome, Italy
- ^y Dipartimento di Fisica e Astronomia dell'Università and Sezione INFN, Catania, Italy
- ^z Dipartimento di Fisica e Astronomia dell'Università and Sezione INFN, Padova, Italy
- aa Dipartimento di Fisica 'E.R. Caianiello' dell'Università and Gruppo Collegato INFN, Salerno, Italy
- ab Dipartimento di Scienze e Innovazione Tecnologica dell'Università del Piemonte Orientale and Gruppo Collegato INFN, Alessandria, Italy
- ac Dipartimento Interateneo di Fisica 'M. Merlin' and Sezione INFN, Bari, Italy
- ad Division of Experimental High Energy Physics, University of Lund, Lund, Sweden
- ^{ae} European Organization for Nuclear Research (CERN), Geneva, Switzerland
- ^{af} Fachhochschule Köln, Köln, Germany
- ag Faculty of Engineering, Bergen University College, Bergen, Norway
- ah Faculty of Mathematics, Physics and Informatics, Comenius University, Bratislava, Slovakia
- ^{ai} Faculty of Nuclear Sciences and Physical Engineering, Czech Technical University in Prague, Prague, Czech Republic
- ^{aj} Faculty of Science, P.J. Šafárik University, Košice, Slovakia
- ^{ak} Frankfurt Institute for Advanced Studies, Johann Wolfgang Goethe-Universität Frankfurt, Frankfurt, Germany
- ^{al} Gangneung-Wonju National University, Gangneung, South Korea
- am Helsinki Institute of Physics (HIP) and University of Jyväskylä, Jyväskylä, Finland
- ^{an} Hiroshima University, Hiroshima, Japan
- ao Indian Institute of Technology Bombay (IIT), Mumbai, India
- ap Indian Institute of Technology Indore (IIT), Indore, India
- ^{aq} Institut de Physique Nucléaire d'Orsay (IPNO), Université Paris-Sud, CNRS-IN2P3, Orsay, France
- ^{ar} Institute for High Energy Physics, Protvino, Russia
- ^{as} Institute for Nuclear Research, Academy of Sciences, Moscow, Russia
- at Nikhef, National Institute for Subatomic Physics and Institute for Subatomic Physics of Utrecht University, Utrecht, Netherlands
- ^{au} Institute for Theoretical and Experimental Physics, Moscow, Russia
- ^{av} Institute of Experimental Physics, Slovak Academy of Sciences, Košice, Slovakia
- ^{aw} Institute of Physics, Bhubaneswar, India
- ^{ax} Institute of Physics, Academy of Sciences of the Czech Republic, Prague, Czech Republic
- ay Institute of Space Sciences (ISS), Bucharest, Romania
- ^{az} Institut für Informatik, Johann Wolfgang Goethe-Universität Frankfurt, Frankfurt, Germany
- ^{ba} Institut für Kernphysik, Johann Wolfgang Goethe-Universität Frankfurt, Frankfurt, Germany
- bb Institut für Kernphysik, Technische Universität Darmstadt, Darmstadt, Germany
- bc Institut für Kernphysik, Westfälische Wilhelms-Universität Münster, Münster, Germany
- bd Instituto de Ciencias Nucleares, Universidad Nacional Autónoma de México, Mexico City, Mexico
- ^{be} Instituto de Física, Universidad Nacional Autónoma de México, Mexico City, Mexico
- ^{bf} Institut of Theoretical Physics, University of Wroclaw, Poland
- bg Institut Pluridisciplinaire Hubert Curien (IPHC), Université de Strasbourg, CNRS-IN2P3, Strasbourg, France
- bh Joint Institute for Nuclear Research (JINR), Dubna, Russia
- bi KFKI Research Institute for Particle and Nuclear Physics, Hungarian Academy of Sciences, Budapest, Hungary
- ^{bj} Kirchhoff-Institut für Physik, Ruprecht-Karls-Universität Heidelberg, Heidelberg, Germany
- bk Korea Institute of Science and Technology Information, Daejeon, South Korea
- bl Laboratoire de Physique Corpusculaire (LPC), Clermont Université, Université Blaise Pascal, CNRS-IN2P3, Clermont-Ferrand, France
- bm Laboratoire de Physique Subatomique et de Cosmologie (LPSC), Université Joseph Fourier, CNRS-IN2P3, Institut Polytechnique de Grenoble, Grenoble, France
- ^{bn} Laboratori Nazionali di Frascati, INFN, Frascati, Italy
- bo Laboratori Nazionali di Legnaro, INFN, Legnaro, Italy
- bp Lawrence Berkeley National Laboratory, Berkeley, CA, United States
- ^{bq} Lawrence Livermore National Laboratory, Livermore, CA, United States
- ^{br} Moscow Engineering Physics Institute, Moscow, Russia
- bs National Centre for Nuclear Studies, Warsaw, Poland
- ^{bt} National Institute for Physics and Nuclear Engineering, Bucharest, Romania

- ^{bu} Niels Bohr Institute, University of Copenhagen, Copenhagen, Denmark
- bv Nikhef, National Institute for Subatomic Physics, Amsterdam, Netherlands
- bw Nuclear Physics Institute, Academy of Sciences of the Czech Republic, Řež u Prahy, Czech Republic
- bx Oak Ridge National Laboratory, Oak Ridge, TN, United States
- by Petersburg Nuclear Physics Institute, Gatchina, Russia
- bz Physics Department, Creighton University, Omaha, NE, United States
- ca Physics Department, Panjab University, Chandigarh, India
- ^{cb} Physics Department, University of Athens, Athens, Greece
- cc Physics Department, University of Cape Town and iThemba LABS, National Research Foundation, Somerset West, South Africa
- cd Physics Department, University of Jammu, Jammu, India
- ce Physics Department, University of Rajasthan, Jaipur, India
- cf Physikalisches Institut, Ruprecht-Karls-Universität Heidelberg, Heidelberg, Germany
- ^{cg} Purdue University, West Lafayette, IN, United States
- ^{ch} Pusan National University, Pusan, South Korea
- ci Research Division and ExtreMe Matter Institute EMMI, GSI Helmholtzzentrum für Schwerionenforschung, Darmstadt, Germany
- ^{cj} Rudjer Bošković Institute, Zagreb, Croatia
- ck Russian Federal Nuclear Center (VNIIEF), Sarov, Russia
- ^{cl} Russian Research Centre Kurchatov Institute, Moscow, Russia
- cm Saha Institute of Nuclear Physics, Kolkata, India
- ^{cn} School of Physics and Astronomy, University of Birmingham, Birmingham, United Kingdom
- co Sección Física, Departamento de Ciencias, Pontificia Universidad Católica del Perú, Lima, Peru
- cp Sezione INFN, Padova, Italy
- cq Sezione INFN, Bologna, Italy
- cr Sezione INFN, Rome, Italy
- cs Sezione INFN, Bari, Italy
- ct Sezione INFN, Turin, Italy
- cu Sezione INFN, Trieste, Italy
- cv Sezione INFN, Catania, Italy
- cw Sezione INFN, Cagliari, Italy
- ^{cx} Nuclear Physics Group, STFC Daresbury Laboratory, Daresbury, United Kingdom
- ^{cy} SUBATECH, Ecole des Mines de Nantes, Université de Nantes, CNRS-IN2P3, Nantes, France
- cz Technical University of Split FESB, Split, Croatia
- da The Henryk Niewodniczanski Institute of Nuclear Physics, Polish Academy of Sciences, Krakow, Poland
- db The University of Texas at Austin, Physics Department, Austin, TX, United States
- ^{dc} Universidad Autónoma de Sinaloa, Culiacán, Mexico
- ^{dd} Universidade de São Paulo (USP), São Paulo, Brazil
- de Universidade Estadual de Campinas (UNICAMP), Campinas, Brazil
- df Université de Lyon, Université Lyon 1, CNRS/IN2P3, IPN-Lyon, Villeurbanne, France
- ^{dg} University of Houston, Houston, TX, United States
- ^{dh} University of Technology and Austrian Academy of Sciences, Vienna, Austria
- di University of Tennessee, Knoxville, TN, United States
- ^{dj} University of Tokyo, Tokyo, Japan
- ^{dk} University of Tsukuba, Tsukuba, Japan
- ^{dl} Eberhard Karls Universität Tübingen, Tübingen, Germany
- ^{dm} Variable Energy Cyclotron Centre, Kolkata, India
- ^{dn} V. Fock Institute for Physics, St. Petersburg State University, St. Petersburg, Russia
- do Warsaw University of Technology, Warsaw, Poland
- ^{dp} Wayne State University, Detroit, MI, United States
- ^{dq} Yale University, New Haven, CT, United States
- dr Yerevan Physics Institute, Yerevan, Armenia
- ^{ds} Yildiz Technical University, Istanbul, Turkey
- dt Yonsei University, Seoul, South Korea
- $^{\rm du}\ Zentrum\ f\"ur\ Technologie transfer\ und\ Telekommunikation\ (ZTT),\ Fachhoch schule\ Worms,\ Worms,\ Germany$
- * Corresponding author.
 - E-mail address: Joakim.Nystrand@ift.uib.no (J. Nystrand).
- ¹ Also at: M.V. Lomonosov Moscow State University, D.V. Skobeltsyn Institute of Nuclear Physics, Moscow, Russia.
- ² Also at: University of Belgrade, Faculty of Physics and "Vinča" Institute of Nuclear Sciences, Belgrade, Serbia.
- ³ Deceased.