UNIVERSITY^{OF} BIRMINGHAM University of Birmingham Research at Birmingham

Environmental effect of air versus gas tamponade in the management of rhegmatogenous retinal detachment VR surgery:

Moussa, George; Andreatta, Walter; Ch'ng, Soon Wai; Ziaei, Hadi; Jalil, Assad; Patton, Niall; Ivanova, Tsveta; Lett, Kim Son; Park, Dong Young

DOI: 10.1371/journal.pone.0263009

License: Creative Commons: Attribution (CC BY)

Document Version Publisher's PDF, also known as Version of record

Citation for published version (Harvard):

Moussa, G, Andreatta, W, Ch'ng, SW, Ziaei, H, Jalil, A, Patton, N, Ivanova, T, Lett, KS & Park, DY 2022, 'Environmental effect of air versus gas tamponade in the management of rhegmatogenous retinal detachment VR surgery: A multicentre study of 3,239 patients', *PLOS One*, vol. 17, no. 1, e0263009. https://doi.org/10.1371/journal.pone.0263009

Link to publication on Research at Birmingham portal

General rights

Unless a licence is specified above, all rights (including copyright and moral rights) in this document are retained by the authors and/or the copyright holders. The express permission of the copyright holder must be obtained for any use of this material other than for purposes permitted by law.

•Users may freely distribute the URL that is used to identify this publication.

•Users may download and/or print one copy of the publication from the University of Birmingham research portal for the purpose of private study or non-commercial research.

•User may use extracts from the document in line with the concept of 'fair dealing' under the Copyright, Designs and Patents Act 1988 (?) •Users may not further distribute the material nor use it for the purposes of commercial gain.

Where a licence is displayed above, please note the terms and conditions of the licence govern your use of this document.

When citing, please reference the published version.

Take down policy

While the University of Birmingham exercises care and attention in making items available there are rare occasions when an item has been uploaded in error or has been deemed to be commercially or otherwise sensitive.

If you believe that this is the case for this document, please contact UBIRA@lists.bham.ac.uk providing details and we will remove access to the work immediately and investigate.



GOPEN ACCESS

Citation: Moussa G, Andreatta W, Ch'ng SW, Ziaei H, Jalil A, Patton N, et al. (2022) Environmental effect of air versus gas tamponade in the management of rhegmatogenous retinal detachment VR surgery: A multicentre study of 3,239 patients. PLoS ONE 17(1): e0263009. https://doi.org/10.1371/journal.pone.0263009

Editor: Demetrios G. Vavvas, Massachusetts Eye & Ear Infirmary, Harvard Medical School, UNITED STATES

Received: July 19, 2021

Accepted: January 10, 2022

Published: January 26, 2022

Copyright: © 2022 Moussa et al. This is an open access article distributed under the terms of the <u>Creative Commons Attribution License</u>, which permits unrestricted use, distribution, and reproduction in any medium, provided the original author and source are credited.

Data Availability Statement: All relevant data are within the paper and its <u>Supporting Information</u> file.

Funding: GM: University of Birmingham supplying open access fees. No the funders had no role in study design, data collection and analysis, decision to publish, or preparation of the manuscript. RESEARCH ARTICLE

Environmental effect of air versus gas tamponade in the management of rhegmatogenous retinal detachment VR surgery: A multicentre study of 3,239 patients

George Moussa^{1,2,3}*, Walter Andreatta^{1,4,5}, Soon Wai Ch'ng¹, Hadi Ziaei³, Assad Jalil³, Niall Patton³, Tsveta Ivanova³, Kim Son Lett¹, Dong Young Park⁶

1 Birmingham and Midland Eye Centre, Sandwell and West Birmingham Hospitals NHS Trust, Birmingham, United Kingdom, 2 Birmingham and Midland Eye Centre and Academic Unit of Ophthalmology, University of Birmingham, Birmingham, United Kingdom, 3 Manchester Manchester Royal Eye Hospital, Manchester University Hospitals NHS Foundation Trust, Manchester, United Kingdom, 4 Kantonsspital Winterthur, Winterthur, Switzerland, 5 University of Zurich, Zurich, Switzerland, 6 University Hospital Coventry and Warwickshire, University Hospitals Coventry and Warwickshire NHS Trust, Coventry, United Kingdom

* george.moussa@nhs.net

Abstract

Purpose

To report the potential reduction of carbon emissions by utilising air-tamponade (AT), where possible, instead of fluorinated gases in the management of rhegmatogenous retinal detachment (RRD). We compared the carbon CO₂ emissions produced at two large tertiary referral vitreoretinal (VR) centres where RRD are exclusively repaired using fluorinated gases to a tertiary VR mass of each gas used according to the Intergovernmental Panel on Climate Change.

Materials and methods

Retrospective, continuous, comparative multicentre study of all procedures using fluorinated gases between 01/01/17-31/12/20 at the Manchester Royal Eye Hospital (MREH) and Birmingham and Midland Eye Centre (BMEC), and between 01/01/19-31/12/2020 at the University Hospitals Coventry and Warwickshire (UHCW).

Results

We report on 3,239 (SF₆:1,415 [43.7%], C_2F_6 :1,235 [38.1%], C_3F_8 :541 [16.7%], Air:48 [1.5%]) procedures. UHCW and BMEC utilise single use 30ml and 75ml cannisters, respectively and MREH use multi-use gas cylinders. UHCW used AT in 48 (70%) of RRD repairs. Mean equivalent mass CO₂/patient was MREH:115.9kg, BMEC:7.9kg and UHCW:1.9kg. If assuming all centres used 30ml cannisters, the mean equivalent mass CO₂/patient was MREH:3.5 kg, BMEC:3.1kg and UHCW:1.9kg. AT enabled UHCW to greatly reduce the need for the most environmentally damaging SF₆ gas, leading to lower CO₂ emissions by 47.0% and 41.1% compared to MREH and BMEC, respectively.

Competing interests: The authors have declared that no competing interests exist.

Conclusion

We demonstrate how AT vs. the fluorinated gases can reduce in carbon footprint in the management of RRD. Further studies are required to determine the most 'environment-friendly' intraocular tamponade without compromising patient outcomes centre that also routinely employs AT in selected RRD cases.

Introduction

The fluorinated gases used in vitreoretinal (VR) surgery which include sulphur hexafluoride (SF₆), hexafluoroethane (C_2F_6) and octafluoropropane (C_3F_8) are among the most potent greenhouse gases [1]. The National Health Service (NHS) in the United Kingdom (UK) is the largest funded healthcare system in the world and it contributes to 5.4% of UK's greenhouse gases' production [2]. SF₆ has been identified in the Kyoto Protocol as one of six gases which require strict regulation in order to reduce global warming [3].

In October 2020, the NHS committed to becoming 'carbon net zero' by 2040 [2]. There is increasing evidence in the literature on the excellent safety profile of air tamponade (AT) compared to gas in repairing selected rhegmatogenous retinal detachments (RRD) and some authors suggested utilising AT to reduce carbon emissions [4].

In this paper we primarily reported the potential reduction of carbon emissions by utilising AT instead of fluorinated gases in the management of RRDs. In our analysis we compared the CO₂ emissions produced at two large tertiary referral vitreoretinal (VR) centres where RRD are exclusively repaired using fluorinated gases to a tertiary VR centre that also routinely employs AT in selected RRD cases.

Materials and methods

This is a retrospective, continuous, comparative multicentre trial of all RRD repaired by pars plana vitrectomy (PPV). Three tertiary hospital centres were included in the study: Manchester Royal Eye Hospital (MREH), Birmingham and Midland Eye Centre (BMEC), and University Hospitals Coventry and Warwickshire (UHCW). For MREH and BMEC, we included all RRD surgeries over a period of four years, between the 1st of January 2017 to the 31st of December 2020. For UHCW, data were available for consecutive cases of a single surgeon (DYP) over a two-year period, from the 1st of January 2019 to the 31st of December 2020.

At UHCW, the inclusion criteria for operating with AT were based on those from the Pneumatic Retinopexy versus Vitrectomy for Retinal Detachment (PIVOT) trial: i) A single retinal break or a group of breaks, no larger than one clock hour in detached retina, ii) All breaks in detached retina to lie above the 8 and 4 o'clock meridian and iii) Breaks or lattice degeneration in attached retina at any location (even inferior) were allowed [5]. AT was avoided in the presence of proliferative vitreo-retinopathy (PVR) grade C [6] and these data were collected prospectively. At BMEC and MREH, the choice of gas tamponade was at the discretion of the surgeon.

Data acquisition

For MREH, data were extracted from a centralised database of all VR procedures performed, recorded on Microsoft Access. For BMEC, data were acquired from the electronic patient records (EPR, Medisoft Ophthalmology, Medisoft Limited, Leeds, UK). Finally, UHCW data were taken from DYP's surgical logbook.

Environmental factor calculations

The environmental aspect of gas tamponade was performed by converting millilitre of gas to mass (g) using the modified ideal law gas formula at standard temperature and pressure (STP). Intraocular gas masses were then converted to their Global Warming Potential (GWP) over 100 years (GWP100). GWP is defined as the heat absorbed by greenhouse gases in the atmosphere, as a multiple of the equivalent heat that would be absorbed by the same mass of carbon dioxide (CO₂) [1]. The GWP of CO₂ is one. In addition, as the fluorinated gases persist in the atmosphere far longer than CO₂, their GWP increases with time. The fluorinated gases will therefore have a lower GWP20 (GWP over 20 years) than the GWP100 and GWP500 as demonstrated in Table 1 [7]. This table was adapted from the Intergovernmental Panel on Climate Change (IPCC) second assessment report [8].

In this study we used the most current GWP100 reference values of the IPCC fifth assessment report [9].

The VR units in our hospital centres utilise three different gas delivery systems: i) UHCW: 30ml single-use gas cannisters (Arcadophta, Toulouse, France); ii) BMEC: 75ml multi-use gas cannisters (ALCHIMIA Srl, Padova, Italy); iii) MREH: traditional gas cylinders (British Oxygen Company [BOC] Healthcare, UK). For MREH, a staff survey revealed that approximately 30-50ml of gas is extracted for each operation from the respective cylinders. However, to reflect real life efficiency gas cylinder use, the mean amount of gas used per operation was calculated by dividing the amount of gas in complete cylinders used (as per pharmacy order history) by the number of operations performed using that respective gas within the study period.

The three gas delivery systems employed in this study produce variable CO_2 emissions when analysing the same type of fluorinated gas. The two main aspects that affect equivalent CO_2 mass emissions in using fluorinated gases in VR surgery are i) the number of procedures performed with each gas, and ii) the gas delivery system used [1].

As the gas delivery system has a profound impact on the amount of fluorinated gas used per procedure [1], and this manuscript aims to assess the number of fluorinated gas procedures that could be reduced by using AT, the gas delivery system must be controlled for, to allow comparison between different centres in this study. To adjust for this confounding factor, we have adjusted it to the equivalent CO_2 production by assuming that every gas delivery system had been employed at each centre. The calculated mass of equivalent CO_2 was performed with a conversion tool by the United States Environmental Protection Agency [10].

Surgical method

Surgical correction of RRD was performed by transconjunctival 23/25/27-gauge PPV, vitreous-base trim and satisfactory removal of sub-retinal-fluid (SRF). PFCL was used at discretion of the surgeon. Fluid-air exchange (FAX) was performed in all patients. Subsequent gas-air

Gas	Lifetime (years)	Global Warming Potential (Time Horizon)			
		20 years	100 years	500 years	
CO ₂	Variable (100-300)	1	1	1	
SF ₆	3,200	16,300	23,900	34,900	
C ₂ F ₆	10,000	6,200	9,200	14,000	
C ₃ F ₈	2,600	4,800	7,000	10,100	

Table adapted from the second Intergovernmental Panel on Climate Change (IPCC) report.

https://doi.org/10.1371/journal.pone.0263009.t001

exchange was done in the fluorinated gas group. Retinopexy was performed with localised endo-laser and/or external cryotherapy. Sclerotomies were sutured with 8–0 vicryl if air or gas leak through the wound is suspected.

Statistical analysis

Statistical significance was defined as p<0.05. Prior to analysis, normality of continuous variables was assessed using the Shapiro-Wilk test, and found not to be normally distributed. Hence, data are primarily reported as medians and interquartile ranges (IQRs) throughout. Mann Whitney U and Kruskal Wallis Test were used to compare two and three independent continuous variables, respectively. Fisher exact test and Chi-Squared test were used for nominal variables. Bonferroni correction was applied for multiple statistical analysis. All statistical analysis was performed using IBM SPSS Statistics for Windows, Version 27.0 (IBM Corp, Armonk NY).

Ethical approval/consent to participation

This study was registered and approved by our local clinical effectiveness team (Clinical Effectiveness Department, Sandwell General Hospital: reference number: 1593). As this was a retrospective anonymized study, as per our local protocol from our Clinical Effectiveness Department, and as per national guidelines from the National Code of Clinical Research, and the Health Research Authority (HRA), this study has ethical approval exemption and no patient consent was required for participation [11,12]. All procedures were completed prior to the design of this study. Patients were diagnosed and treated according to local guidelines and agreements and written consent from patients was acquired prior to all procedures as clinically indicated. This study does not report on the use of new or experimental protocols.

Results

A total of 3,239 RRD cases were analysed. Table 2 shows the type of intraocular tamponade used for RRD repair. Table 3 reveals the mass of gas used per operation and its CO_2 equivalent, depending on the three different gas delivery systems available. As the variability of gas delivery system acts as a significant confounding factor in the GWP100 CO_2 equivalence calculation we assumed that all operations were performed using 30ml single use gas cannisters across all the three VR units in one of our analysis of the data (Fig 2).

<u>Table 2</u> and <u>Fig 1</u> demonstrate that at UHCW, 30% of all RRDs were repaired using AT which led to zero carbon emissions due to tamponade gas choice. Fig 2A shows the mean CO_2

	Total	MREH	BMEC	UHCW	
Total	3,239	1,590	1,489	160	
Tamponade					
Air	48 (1.5%)	-	-	48 (30.0%)	
SF ₆	1,415 (43.7%)	880 (55.3%)	511 (34.3%)	24 (15.0%)	
C_2F_6	1,235 (38.1%)	625 (39.3%)	530 (35.6%)	80 (50.0%)	
C ₃ F ₈	541 (16.7%)	85 (5.3%)	448 (30.1%)	8 (5.0%)	
Primary RRD	2,898 (89.5%)	1,425 (89.6%)	1,328 (89.2%)	145 (90.6%)	
Macula on*	1,560 (49.8%)	739 (46.6%)	762 (54.9%) 59 (37.8%)		

*macula status could be determined in 109 patients (3.4%).

https://doi.org/10.1371/journal.pone.0263009.t002

		30ml Cannister	75ml Cannister	Actual Cylinder usage	Theoretical 25ml per operation Cylinder
SF ₆	Mass per unit (g)	0.195	0.489	6.633	0.163
	CO ₂ equivalent (g)	4,594.1	11,485.3	155,887.2	3,828.4
C_2F_6	Mass per unit (g)	0.185	0.462	3.650	0.154
	CO_2 equivalent (g)	2,050.4	5,126.0	40,510.9	1,708.7
C_3F_8	Mass per unit (g)	0.252	0.629	23.121	0.262
	CO ₂ equivalent (g)	2,239.7	5,599.3	205,780.3	1,866.4

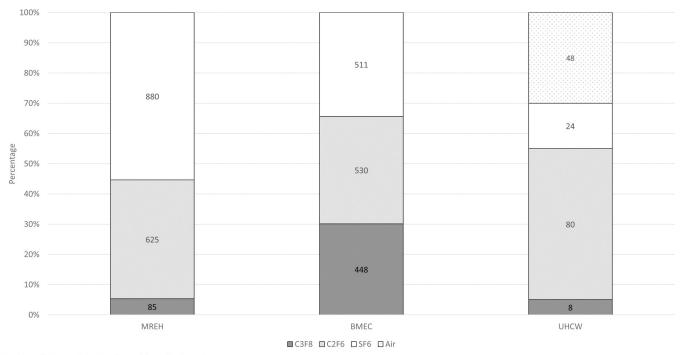
Table 3. Fluorinated gas mass per operation by source.

Based on GWP100 values from the Intergovernmental Panel on Climate Change (IPCC) fifth assessment report (2014).

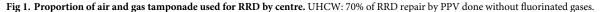
https://doi.org/10.1371/journal.pone.0263009.t003

mass equivalence if all centres had used the most environmentally friendly delivery system (the 30ml cannisters) as fluorinated gas source. In this scenario, MREH showed the highest proportion of SF₆ use and the greater carbon footprint while UHCW reported the lowest CO_2 emission per patient. The use of AT enabled UHCW to greatly reduce the need for the most environmentally damaging SF₆ gas, leading to lower CO_2 emissions by 47.0% and 41.1% compared to MREH and BMEC, respectively. However, BMEC also showed a 10.0% reduction in carbon emissions per patient compared to MREH due to different proportion of type of gas tamponade used (p<0.001 in all paired comparisons between centres with Bonferroni correction).

Fig 2B clearly illustrates the impact of AT on reducing greenhouse emissions in RRD repair with the gas delivery system used. Therefore, the absolute reduction in greenhouse emissions will be more significant as the carbon footprint of the gas source increases. The employment of



UHCW: 70% of RRD repair by PPV done without fluorinated gases



https://doi.org/10.1371/journal.pone.0263009.g001

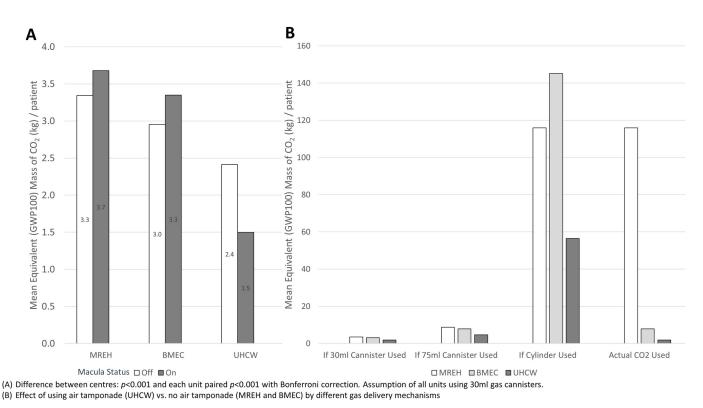


Fig 2. Mean equivalent (GWP100) mass of CO₂ (kg) / **patient for RRD repair.** (A) Difference between centres: p<0.001 and each unit paired p<0.001 with Bonferroni correction. Assumption of all units using 30ml gas cannisters. (B) Effect of using air tamponade (UHCW) vs. no air tamponade (MREH and BMEC) by different gas delivery mechanisms.

https://doi.org/10.1371/journal.pone.0263009.g002

the most environmentally damaging gas delivery system at MREH (the gas cylinders), currently results in a 63 times higher CO₂ emission per RRD repair compared to UHCW.

Over the four years an average of 688 primary RRD and 82 re-detachment RRDs (770 RRDs in total) were repaired annually at MREH and BMEC combined. Based on the 2011 census, Greater Birmingham and Greater Manchester had a combined population of 4,994,365 [13]. Based on our data, this gives an annual incidence of 13.78 RRD repair per 100,000 people. Extrapolated to the entire UK population (63,02 million according to the 2011 census) we estimate that 8,707 primary RRD repairs are performed annually in the UK. Assuming that 30% of all RRDs are suitable to be repaired with AT as it was the case at UHCW, this could lead to 2,921 fewer RRDs repaired with fluorinated gas annually across the UK. This would correspond to a 44.3% to 56.6% reduction in CO_2 emissions, depending on the gas source used (30ml single-use gas cannisters versus cylinders). Based on our mean CO_2 equivalent emissions per patient, the use of AT could result in a reduction of up to 716.5 tons of CO_2 nationally every year which corresponds to savings in electricity for up to 121 homes annually [10].

Discussion

In this study we found that using AT in 30% of RRD repairs could reduce CO_2 emissions by half. To the authors' best knowledge, this is the first study to quantify the CO_2 emissions due to gas tamponade in RRD surgery and the effect of introducing the use of AT in suitable cases.

The longevity and absorption of fluorinated gases in the eye do vary depending on the type of gas [14]. Long-acting gas tamponades provide longer retinal support compared to AT which is particularly important for inferior retinal detachments, large breaks and multiple

breaks. Longer-acting fluorinated gases, however, have several disadvantages compared to AT including prolonged post-operative visual disruption, air travel restrictions, other high-altitudinal activities and increased risk of human operational error when calculating gas concentrations [15]. AT will result in a reduction in intraocular pressure fluctuations [16] and can therefore reduce the need for day one review post vitrectomy. This can further contribute to the overall reduction in emissions. Despite these advantages, a national study conducted in the UK showed that AT accounted for just 1.0% of all RRD repairs [17].

AT has been repeatedly demonstrated to have an excellent safety profile in the literature [6,14,16,18–27] and Moussa et al. demonstrated an excellent safety profile of AT in the management of RRD by DYP at UHCW in a previously published prospective case series [6]. In this case series, AT was performed on patients that fulfilled the Pneumatic Retinopexy vs. Vitrectomy for Retinal Detachment Trial (PIVOT) inclusion criteria of: i) A single retinal break or group of breaks, no larger than one clock hour in detached retina, ii) all breaks in detached retina to lie above the 8 and 4 o'clock meridian and iii) breaks or lattice degeneration in attached retina at any location (even inferior) were allowed [5]. With this criteria, patients had a 96% primary attachment rate with three months follow-up. Only one case series by Tan et al noted that gas tamponade was superior than AT for inferior retinal detachments, but this difference was not evident with superior RRD [18]. Several comparative case series and an randomised control trial (RCT) have published no difference in primary re-detachment rate between air and gas tamponade [16,23,28]. Even in the case of inferior RRD, three case series and one RCT demonstrate comparable safety profile using AT vs. gas tamponade [16,23-25]. Using this criteria, UHCW managed to repair 30% of RRD with AT, and the best of the authors knowledge, UHCW remains the only centre in the UK routinely using AT for RRD repair. There are several papers that estimate the proportion of retinal detachments that fulfil the PIVOT trial criteria (and therefore be eligible for AT as per the inclusion and exclusion criteria in this manuscript) [6,29], and these range from 27% to 52.9%. Therefore, compared to the largest case series in the literature, that estimates 52.9% over 1,091 patients fulfilled the PIVOT trial criteria [29], our 30% is a conservative estimate.

The more patients that can be safely operated on with AT, the larger the reduction in CO₂ emissions, but this must be done with patient safety and surgeon preference in mind.

As SF₆ is both, the most environmentally damaging and shortest acting fluorinated gas, this makes it the most conceivable tamponade choice to replace with air. Given that even inferior RRDs have had excellent outcomes with AT, and most clinicians do not utilise SF₆ for inferior RRDs, the switch to AT is worth considering. Pak et al. reported a 94.4% success in primary RRD repair in 71 patients with exclusive use of AT, and no predetermined treatment criteria [28]. Although this criterion is unlikely to be widely attributable across a variety of patient populations and surgeons.

As shown with our data, the included centres have widely different tamponade choice for RRD repair (Table 2). MREH in particular, utilise SF_6 in over half of all their RRD repairs. Even considering the effect of different populations, this implies that there are multiple effective ways to treat an RRD and different tolerances between clinicians to what constitutes a 'safe RRD' for SF_6 tamponade. As such, defined agreed departmental protocols for using AT may improve consistency between clinicians, and increase its use.

If a longer tamponade duration is required than AT, but not to the typical duration that C_2F_6 lasts, a lower concentration of C_2F_6 could be considered as a replacement to SF₆.

Although Ophthalmology accounts for a small portion of CO_2 emissions, changes of various degree across multiple disciplines of medicine will total to significant reductions in our NHS carbon footprint and it is reassuring to see many efforts in this direction [30–32]. Although there are significant environmental savings that can achieved using AT, the net

savings compared to other industries are small, and patients' safety and surgeon preference (and confidence in their surgical technique) must take precedence.

Study limitations and strengths

This is a retrospective study without an agreed protocol for the choice of gas tamponade to be used according to case complexity. The study strengths, however, lie in the large number of cases collected over several years, reflecting the real-life fluorinated gas use in RRD repair at large VR centres in the UK. The CO₂ equivalent figures calculated using three different gas delivery methods should be applicable to VR centres around the world.

Although this study primarily investigates AT in RRD repair, the effect of the gas delivery system also has a profound impact on CO_2 emissions, and it should be further investigated in future studies. The reduction of CO_2 emissions by using AT and efficient gas delivery methods are only two aspects to make VR surgery more environmentally friendly. Other factors such as intraocular gas choice, anaesthetic technique, theatre time utilisation, equipment use and follow up protocols will contribute to the overall carbon footprint of a patient undergoing a VR operation. Further studies are warranted to assess the entire pathway.

Conclusions

We present the real-life use and the environmental effects of fluorinated gases and AT in the management of RRDs, and highlight the potential benefits of the use of AT in selected cases in reducing the carbon footprint of the VR surgery. Further studies are required to determine the most 'environment-friendly' intraocular tamponade without compromising patient outcomes.

Supporting information

S1 File. Raw data. (XLSX)

Author Contributions

Conceptualization: George Moussa, Walter Andreatta, Assad Jalil, Dong Young Park.

Data curation: George Moussa, Soon Wai Ch'ng, Hadi Ziaei, Assad Jalil, Niall Patton, Tsveta Ivanova, Kim Son Lett, Dong Young Park.

Formal analysis: George Moussa, Dong Young Park.

Funding acquisition: George Moussa.

- **Investigation:** George Moussa, Soon Wai Ch'ng, Hadi Ziaei, Assad Jalil, Niall Patton, Tsveta Ivanova, Kim Son Lett, Dong Young Park.
- Methodology: George Moussa, Walter Andreatta, Soon Wai Ch'ng, Assad Jalil, Niall Patton, Tsveta Ivanova, Kim Son Lett, Dong Young Park.
- Project administration: George Moussa.

Resources: George Moussa, Hadi Ziaei.

Software: George Moussa.

Supervision: Walter Andreatta, Soon Wai Ch'ng, Assad Jalil, Niall Patton, Tsveta Ivanova, Kim Son Lett, Dong Young Park.

Validation: George Moussa.

Writing - original draft: George Moussa, Walter Andreatta, Soon Wai Ch'ng.

Writing – review & editing: George Moussa, Walter Andreatta, Soon Wai Ch'ng, Hadi Ziaei, Assad Jalil, Niall Patton, Tsveta Ivanova, Kim Son Lett, Dong Young Park.

References

- 1. IPCC. IPCC Fourth Assessment Report (AR4), Working Group 1, Chapter 2, Changes in Atmospheric Constituents and in Radiative Forcing. 2007.
- England N. NHS becomes the world's first national health system to commit to become 'carbon net zero', backed by clear deliverables and milestones. 2020. Available: https://www.england.nhs.uk/2020/ 10/nhs-becomes-the-worlds-national-health-system-to-commit-to-become-carbon-net-zero-backedby-clear-deliverables-and-milestones/.
- 3. UNFCCC. What is the Kyoto Protocol? In: United Nations Climate Change. 2020.
- Chadwick O, Cox A. Response to Tetsumoto et al. regarding the use of fluorinated gases in retinal detachment surgery. The environmental impact of fluorinated gases. Eye (Basingstoke). Springer Nature; 2020. pp. 1–1. https://doi.org/10.1038/s41433-020-01197-z PMID: 32963309
- Hillier RJ, Felfeli T, Berger AR, Wong DT, Altomare F, Dai D, et al. The Pneumatic Retinopexy versus Vitrectomy for the Management of Primary Rhegmatogenous Retinal Detachment Outcomes Randomized Trial (PIVOT). Ophthalmology. 2019; 126: 531–539. https://doi.org/10.1016/j.ophtha.2018.11.014 PMID: 30468761
- Moussa G, Mathews N, Makhzoum O, Park DY. Vitrectomy with air tamponade and cryotherapy for retinal detachment repair without perfluorocarbon use: A UK 12-month prospective case series. European Journal of Ophthalmology. 2020; 112067212097888. <u>https://doi.org/10.1177/1120672120978884</u>
 PMID: 33334168
- Moussa G, Ch'ng SW, Park DY, Ziaei H, Jalil A, Patton N, et al. Environmental effect of fluorinated gases in vitreoretinal surgery: a multicenter study of 4,877 patients. American Journal of Ophthalmology. 2021; 0. https://doi.org/10.1016/j.ajo.2021.09.020 PMID: 34587498
- IPCC. Climate Change 1995: The IPCC Second Assessment Report. Human Settlements in a Changing Climate: Impacts and Adaptation. 1995.
- 9. IPCC. Climate Change 2014: Synthesis Report. Contribution of Working Groups I, II and III to the Fifth Assessment Report of the Intergovernmental Panel on Climate Change. Ipcc. 2014.
- 10. EPA—United States Environmental Protection Agency. Greenhouse Gas Equivalencies Calculator. 2021 [cited 21 Feb 2021]. Available: <u>https://www.epa.gov/energy/greenhouse-gas-equivalencies-calculator</u>.
- Kıraç FS. Is Ethics Approval Necessary for all Trials? A Clear But Not Certain Process. Malecular Imaging and Radionuclide Therapy. 2013; 22: 73–75. https://doi.org/10.4274/mirt.80664 PMID: 24416621
- Health Research Authority. Do I need NHS Ethics approval? [cited 29 May 2021]. Available: <u>http://www.hra-decisiontools.org.uk/ethics/.</u>
- 2011 Census—Office for National Statistics. [cited 4 Apr 2021]. Available: https://www.ons.gov.uk/ census/2011census.
- Mateo-Montoya A, de Smet MD. Air as tamponade for retinal detachments. European Journal of Ophthalmology. 2013; 24: 242–246. https://doi.org/10.5301/ejo.5000373 PMID: 24170524
- Kanclerz P, Grzybowski A. Complications Associated with the Use of Expandable Gases in Vitrectomy. Journal of Ophthalmology. 2018. https://doi.org/10.1155/2018/8606494 PMID: 30581605
- Zhou C, Qiu Q, Zheng Z. Air versus gas tamponade in rhegmatogenous retinal detachment with inferior breaks after 23-gauge pars plana vitrectomy: A prospective, randomized comparative interventional study. Retina. 2015; 35: 886–891. https://doi.org/10.1097/IAE.00000000000416 PMID: 25602633
- Sparrow JM, Johnston RL, Yorston D, Williamson T, Donachie PHJ, Collins CA. National Electronic Retinal Detachment Surgery Audit: Feasibility Report. 2017. Available: https://www.nodaudit.org.uk/u/ docs/20/kxmnfevalz/Retinal Detachment Surgery Audit Feasibility Report.pdf.
- Tan HS, Lesnik Oberstein SY, Mura M, Bijl HM. Air versus gas tamponade in retinal detachment surgery. British Journal of Ophthalmology. 2013; 97: 80–82. https://doi.org/10.1136/bjophthalmol-2012-302140 PMID: 23104901
- Chen QY, Tang YX, He YQ, Lin HM, Gao RL, Li MY, et al. Air tamponade in retinal detachment surgery followed by ultra-widefield fundus imaging system. International Journal of Ophthalmology. 2018; 11: 1198–1203. https://doi.org/10.18240/ijo.2018.07.20 PMID: 30046539

- Lin Z, Liang QH, Lin K, Hu ZX, Chen TY, Wu RH, et al. Air tamponade and without heavy liquid usage in pars plana vitrectomy for rhegmatogenous retinal detachment repair. International Journal of Ophthalmology. 2018; 11: 1779–1783. https://doi.org/10.18240/ijo.2018.11.08 PMID: 30450308
- Zhang Z, Peng M, Wei Y, Jiang X, Zhang S. Pars plana vitrectomy with partial tamponade of filtered air in Rhegmatogenous retinal detachment caused by superior retinal breaks. BMC Ophthalmology. 2017;17. https://doi.org/10.1186/s12886-017-0414-6 PMID: 28222711
- Tetsumoto A, Imai H, Hayashida M, Otsuka K, Matsumiya W, Miki A, et al. The comparison of the surgical outcome of 27-gauge pars plana vitrectomy for primary rhegmatogenous retinal detachment between air and SF6 gas tamponade. Eye (Basingstoke). 2020; 34: 299–306. <u>https://doi.org/10.1038/s41433-019-0726-2</u> PMID: 31857712
- Martínez-Castillo VJ, García-Arumí J, Boixadera A. Pars Plana Vitrectomy Alone for the Management of Pseudophakic Rhegmatogenous Retinal Detachment with only Inferior Breaks. Ophthalmology. 2016. pp. 1563–1569. https://doi.org/10.1016/j.ophtha.2016.03.032 PMID: 27126928
- Martínez-Castillo V, Boixadera A, Verdugo A, García-Arumí J. Pars plana vitrectomy alone for the management of inferior breaks in pseudophakic retinal detachment without facedown position. Ophthalmology. 2005;112. https://doi.org/10.1016/j.ophtha.2004.12.046 PMID: 15939475
- Martínez-Castillo V, Verdugo A, Boixadera A, García-Arumí J, Corcóstegui B. Management of inferior breaks in pseudophakic rhegmatogenous retinal detachment with pars plana vitrectomy and air. Archives of Ophthalmology. 2005; 123: 1078–1081. https://doi.org/10.1001/archopht.123.8.1078 PMID: 16087841
- 26. Li Y, Cheung N, Jia L, Zhang H, Liu N. Surgical Outcomes of 25-Gauge Pars Plana Vitrectomy Using Air As an Internal Tamponade for Primary Rhegmatogenous Retinal Detachment. Retina (Philadelphia, Pa). 2020; 40: 2077–2082. https://doi.org/10.1097/IAE.00000000002744 PMID: 31922498
- Ruamviboonsuk P, Limwattanayingyong J, Tadarati M. Sutureless 25-gauge vitrectomy for rhegmatogenous retinal detachment caused by superior breaks using air tamponade. Asia-Pacific Journal of Ophthalmology. 2015; 4: 92–96. https://doi.org/10.1097/APO.00000000000047 PMID: 26065352
- Pak KY, Lee SJ, Kwon HJ, Park SW, Byon IS, Lee JE. Exclusive Use of Air as Gas Tamponade in Rhegmatogenous Retinal Detachment. Journal of Ophthalmology. 2017;2017. https://doi.org/10.1155/ 2017/1341948 PMID: 28785481
- Juncal VR, Bamakrid M, Jin S, Paracha Q, Ta Kim DT, Marafon SB, et al. Pneumatic Retinopexy in Patients with Primary Rhegmatogenous Retinal Detachment Meeting PIVOT Trial Criteria. Ophthalmology Retina. 2020. https://doi.org/10.1016/j.oret.2020.07.022 PMID: 32739607
- Starup-Hansen J, Dunne H, Sadler J, Jones A, Okorie M. Climate change in healthcare: Exploring the potential role of inhaler prescribing. Pharmacology Research and Perspectives. 2020. <u>https://doi.org/ 10.1002/prp2.675 PMID: 33124196</u>
- Bali T, Flesher W. BET 1: The clinical impact of policies aimed at reducing the carbon footprint of emergency departments. Emergency medicine journal: EMJ. 2020. <u>https://doi.org/10.1136/emermed-2020-</u> 209507.1 PMID: 32098795
- Wilkinson AJK, Braggins R, Steinbach I, Smith J. Costs of switching to low global warming potential inhalers. An economic and carbon footprint analysis of NHS prescription data in England. BMJ Open. 2019. https://doi.org/10.1136/bmjopen-2018-028763 PMID: 31662306